LEWIS COUNTY SOLID WASTE DISPOSAL DISTRICT #1-AGENDA

Regular Meeting

Meeting Date: Monday, March 27, 2023 Meeting Time: 1:30 pm Location: Hearing Room, Lewis County Courthouse, Chehalis, WA.

- I. Call to Order
- II. Verification of a Quorum
- III. Approval of Minutes February 27, 2023 Regular Meeting
- IV. Public Comment on any final-action items listed on this agenda
- V. Public Hearing None
- VI. Board Measures and Proposals

Resolution #002-23 - Ratify Chair's signature on renewal of rental agreement for Central Transfer Station in Centralia

Resolution #003-23 - Ratify Chair's signature on renewal of rental agreement for East Lewis County Transfer Station in Morton

- VII. Transfer Station Operations
 - a. Community Litter Program Report
 - b. Transfer Station Tonnages
- VIII. Financial Reports
 - a. Monthly Reports
- IX. Legislative Update None
- X. Approve Transfer from the Disposal District #1 Fund 415 in the amount of \$1,016,878

February 2023 Total Expenses	\$ 1,016,878
Payment to Merchant Services for credit card fees	\$ 5,279
Payment to Department of Revenue for taxes	\$ 22,269
Payment to City of Centralia for host fee	\$ 16,750
Payment to Cowlitz Landfill and Dietrich Trucking for hauling and disposal	\$ 630,905
Payment to Current Expense for Central Transfer Station rent	\$ 102,000
Payment to Solid Waste Fund 401 for East Lewis County Transfer Station rent	\$ 3,718
Payment to Solid Waste Fund 401 for operational expenses	\$ 235,957

- XI. Staff Discussion
 - a. Host Fee Agreement with City of Centralia
 - b. Solid Waste long haul trailers
 - c. Litter Report
- XII. Announcements None
- XIII. Adjournment

LEWIS COUNTY SOLID WASTE DISPOSAL DISTRICT #1 MEETING

Monday, March 27, 2023 at 1:30 pm

Lewis County is providing a virtual meeting option.

Please see below:

ONLINE: Attend the meeting via Zoom Meeting at https://zoom.us/j/93204847215.

The passcode is 161490.

BY PHONE: To attend by phone, call 888-475-4499.

The meeting ID is 93204847215 and the passcode is 161490.

LEWIS COUNTY SOLID WASTE DISPOSAL DISTRICT #1 - MINUTES

Regular Meeting

Meeting Date: Monday, February 27, 2023 Meeting Time 1:30 pm Location: Hearing Room, Lewis County Courthouse, Chehalis, WA

Disposal District Commissioner Scott J. Brummer called the meeting to order at 1:30 pm, Monday, February 27, 2023.
 Those in attendance:

Scott J. Brummer
Lindsey R. Pollock, DVM
Lewis County Commissioner
Lewis County Commissioner
Lewis County Commissioner

Nic Scott Lewis County Public Information Specialist
Josh Metcalf Lewis County Public Works Director

Tina Hemphill Lewis County Public Works Deputy Director
Tom Rupert Lemay Enterprises, Inc. District Manager
Terry Harris (ZOOM) Solid Waste Advisory Committee Chairman

Rocky Lyon

Kristen Buckman

Karen Hirte

Lewis County Solid Waste Office Manager

Lewis County Solid Waste Office Assistant

- II. Quorum verified.
- III. Approve the minutes of the January 23, 2023 regular meeting.Motion by Lindsey R. Pollock, DVM, and second by Sean D. Swope. Motion carried.
- IV. Public Comment on any final-action items listed on this agenda None.
- V. Public Hearing None.
- VI. Board Measures and Proposals None.
- VII. Transfer Station Operations Presented by Rocky Lyon, Solid Waste Manager.
 - a. Community Litter Program Report January.
 - Litter program coordinator cleaned up 11 illegal dumpsites removing 5,220 pounds of garbage, 13 tires,
 4 TV's and 1 refrigerator.
 - Volunteers in Centralia and throughout Lewis County spent 158 hours removing 40 bags of litter.
 - b. Transfer Station Tonnage January.
 - Combined monthly tonnage was 7,325.
 - c. Recycling update None.
- VIII. Financial Reports Presented by Rocky Lyon, Solid Waste Manager.
 - a. Monthly reports January.
 - Fund 415 revenue per the Munis report was \$393,837 and showed a net operating gain of \$52,097. The ending fund balance was \$4,623,701.
 - Fund 401 expenses.
 - Crane and Site Maintenance.
 - Professional Services.
 - o Recycling Program.
 - Litter Program.
 - o Moderate Risk Waste Program.

- IX. Legislative Update.
 - a. Rocky met with Representative Abbarno and spoke about upcoming bills.
 - Annually money from the Solid Waste Refuse Tax (3.6%) should be going to Solid Waste facilities. Currently, the
 refuse tax has been going to the Washington State Education Fund. By the end of 2023, the bill in place should
 sunset and funds should start going back into the Public Works Financial Assistance Plan fund.
 - With regard to the Washington Recycling and Packaging (WRAP) Act/Bottle Bill, Solid Waste is in support of the
 recycling programs as a whole. There is an ability to opt out of the collection system at our facility. As written, if
 we opt in, the recycling system will be a Connex Box and an employee will be provided to run it. Revenue would
 go to corporations funding the Extended Producer Responsibility (EPR) Bill.
 - The main interest for Solid Waste is the unclaimed deposit revenue. There is hope it will come back to fund Solid Waste and recycle services.
 - Commissioner Pollock questioned if we opt out of services, do we lose other recycling programs? Rocky explained
 we currently opt out of Paint Care and are not declined grant money. We just cannot accept paint accepted by the
 Paint Care program. With the new system, if we opt out, we will still collect commodity credit through curbside
 recycling and other options.
- X. Miscellaneous Reports None.
- XI. Approval of Transfers from Solid Waste Disposal District #1 to Lewis County Solid Waste Utility.

 Motion by Sean D. Swope and second by Lindsey R. Pollock, DVM, to approve payments and transfers in the amount of \$429,715 for Year End 2022 and the month of January. Motion carried.
- XII. Staff Discussion Presented by Rocky Lyon, Solid Waste Manager.
 - a. Curbside Recycling Lid-Lift Audit and Cart Tagging and Multi Family Recycling Pilot Program.
 - Curbside recycling is now offered to all Lewis County residents. Funding has been received for education and
 outreach. We will work with a consulting group, Resource Synergy, who will go to each resident, inspect their
 recycle bins, and leave a notice if they are utilizing the bin properly or need some clarification. Magnets, flyers
 and updates will be sent out to all residents.
 - b. New Organics Management Law.
 - Not all cities in Lewis County are required to adopt this ordinance.
 - Solid Waste is already following the requirements of the law. Rocky will attend the Mayor's meeting to update them on Friday, March 3, 2023.
 - c. Solid Waste Management Plan.
 - We are working with Herrera Consulting on the plan. They anticipate to have it complete by June 30, 2023 for review.
 - d. Litter Program.
 - Last year Cabbros Cleaning Services worked two days a week cleaning up roadside litter. All grant money and Solid Waste Roadside Litter budget was utilized. This year, we budgeted for Cabbros to work one day a week.
 - Rocky is reaching out to temp agencies to compile information for a more affordable resource.
 - Inmates are not currently cleared to work the litter program.
- XIII. Announcements None.
- XIV. Adjournment With no further business, motion by Scott J. Brummer and second by Lindsey R. Pollock, DVM, to adjourn the meeting at 2:03 pm.

Respectfully submitted,

Karen Hirte Solid Waste Utility, Office Assistant

Solid Waste Utility #1 Community Litter Cleanup Program Summary For the Month of February

Lewis County Inmate Litter Crew (Program on Hold due to Covid)		
Crew Hours		-
Road Miles		-
Weight (Pounds)		-
Other Item Fees (TV, Tires & Appliances)	\$ \$	-
Total Disposal Fees	\$	-
Illegal Dumpsites		
Hours		45.00
Dumpsites Cleaned		11.00
Weight (Pounds)		4,140.00
Other Item Fees (TV, Tires & Appliances)	\$	366.00
Total Disposal Fees	\$	597.97
Lewis County Contracted Litter Crew: Roadside		
Crew Hours		-
Road Miles		-
Weight (Pounds)		-
Other Item Fees (TV, Tires & Appliances)	\$	=
Total Disposal Fees	\$	-
Lewis County Contracted Litter Crew: Interchanges & Intersections		
Crew Hours		=
Weight (Pounds)		-
Other Item Fees (TV, Tires & Appliances)	\$ \$	-
Total Disposal Fees	\$	-
Volunteer Litter Clean-up		
Hours		72.00
Weight (Pounds)		-
Bags Collected		98.00
Other Item Fees (TV, Tires & Appliances)	\$ \$	-
Total Disposal Fees	\$	-

Totals may not foot due to rounding.

COMMUNITY LITTER CLEANUP PROGRAM 2023

	January	February	March	April	May	June	July	August	September	October	November	December	YTD Totals
Lewis County Inmate Litter Cre	ew									•			
Supervisor Hours Litter	-	-	-	-	-	-	-	-	-	-	-	-	-
Supervisor Hours Illegal dumping	-	-	-	-	-	-	-	-	-	-	-	-	-
Road Miles	-	-	-	-	-	-	-	-	-	-	-	-	-
Crew Hours	-	-	-	-	-	-	-	-	-	-	-	-	-
Road side disposal weight	-	-	-	-	-	-	-	-	-	-	-	-	-
Disposal Fees	\$ -	\$ -	\$ -	\$ -	\$ -	\$ -	\$ -	\$ -	\$ -	\$ -	\$ -	\$ -	\$ -
Illegal Dumpsites													
Hours	50.00	45.50	_	1 -	_	_	_	_	_	_	_	_	95.50
Dumpsites Cleaned	11.00	11.00	_	_	_	_	_	_	_	_	_	_	22.00
Pounds	5,220.00	4,140.00	_	_	_	_	_	_	_	_	_	_	9,360.00
Disposal Fees	\$ 476.24			\$ -	\$ -	\$ -	\$ -	\$ -	\$ -	\$ -	\$ -	\$ -	\$ 1,074.21
- in the second									,				, ,-
Lewis County Contracted Litte	r Crew: Roadside	9											
Team Hours	-	-	-	-	-	-	-	-	-	-	-	-	-
Road Miles	-	-	-	-	-	-	-	-	-	-	-	-	-
Pounds of Litter Picked Up	-	-	-	-	-	-	-	-	-	-	-	-	-
Disposal Fees	\$ -	\$ -	\$ -	\$ -	\$ -	\$ -	\$ -	\$ -	\$ -	\$ -	\$ -	\$ -	\$ -
Roads Cleane	d:												
Lewis County Contracted Litte	r Crew: Intercha	nges & Interse	ections										
Team Hours	-	-	-	-	-	-	-	-	-	-	-	-	-
Pounds of Litter Picked Up	-	-	_	_	_	-	_	_	_	-	_	_	-
Other Items Picked Up	-	-	_	_	_	-	_	_	_	-	_	_	-
Disposal Fees	\$ -	\$ -	\$ -	\$ -	\$ -	\$ -	\$ -	\$ -	\$ -	\$ -	\$ -	\$ -	\$ -
Interchanges cleane	d:		•	•	•	•	•		•		•	•	
Volunteer Litter Clean-up Wor	k												
Hours	158.00	_		T -	T -			_	_		 		158.00
Pounds of Litter Picked Up	600.00	_		_		[_]		_	600.00
Bags Collected	40.00	_	_	_		_	_	_	_	_	_	_	40.00
Disposal Fees	40.00	\$ -	\$ -	s -	\$ -	\$ -	ė -	¢ -	\$ -	٠	\$ -	\$ -	\$ -
Disposal Fees	- ب	- ب	- د	- ب	-	- ب	- د	7	- ب		-	- ب	- ب

Centralia Volunteers: 18 groups (27 individuals), 72 bags, 98 lbs

Chehalis Volunteers: None reported for February

Lewis County Volunteers: None reported for February

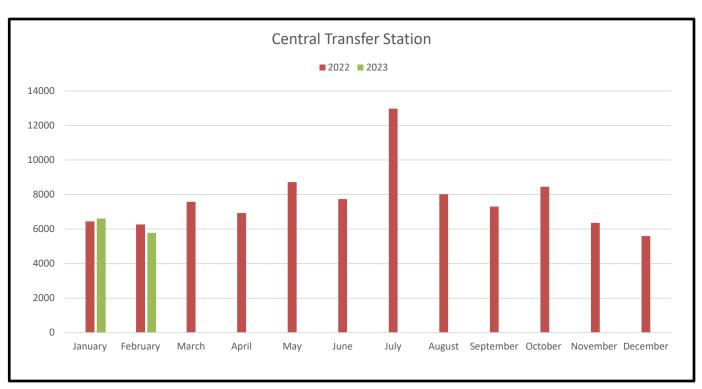
Lewis County Drug Court: Litter Clean-up Events:

Totals may not foot due to rounding.


	Illegal Dum	psites cleaned			
Road & Mile Post	Pounds	Other	Ot	her Fees	# of Sites
Spencer Rd MP 8	260	260 3 Tires \$ 15.00 3 appliances, 4		1	
Teitzel Rd MP 1	620	tires & 1 TV	\$	88.00	1
Hobson Rd MP .5	200		\$	-	1
Camus Rd MP 1	120		\$	-	1
Sturdavent Rd MP 1	380	1 Fridge	\$	23.00	1
Brown Rd W MP 1.5	340	1 Tire	\$	5.00	1
Little Hannaford Rd MP 5.5	240	2 TV's	\$	50.00	1
Loop Rd MP .5	380		\$	-	1
Downie Rd MP 3.5	360		\$	-	1
Winlick-Vader Rd MP 3.5	760	27 Tires	\$	135.00	1
Centralia Alpha Rd MP 3	480	2 TV's	\$	50.00	1
	4140		\$	366.00	11

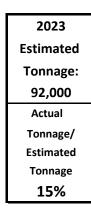
LEWIS COUNTY SOLID WASTE TONNAGE REPORT

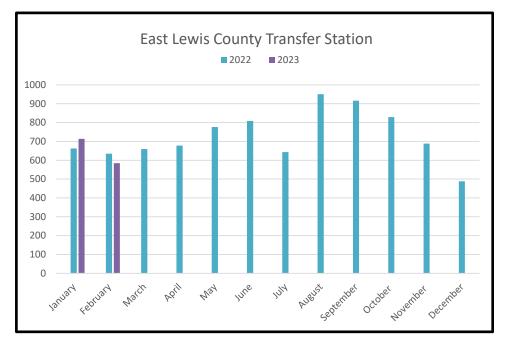
Month	Central	Transfer	Station
	2022	2023	Difference
January	6,442	6,611	169
February	6,265	5,784	(481)
March	7,574	-	-
April	6,921	-	-
May	8,716	-	-
June	7,734	-	-
July	12,966	-	-
August	8,014	-	-
September	7,303	-	-
October	8,448	-	-
November	6,360	-	-
December	5,587	-	-
Total			
Tonnage	92,330	12,395	



Month	East Lewis County								
WOILLI	2022	2023	Difference						
January	663	714	51						
February	635	584	(51)						
March	659	-	-						
April	678	-	-						
May	776	-	-						
June	808	-	-						
July	643	-	-						
August	950	-	-						
September	916	-	-						
October	829	-	-						
November	688	-	-						
December	488	-	-						
Total									
Tonnage	8,732	1,298							







Solid Waste Disposal District #1 Fund 415 Monthly Report February 2023

Beginning Fund 415 Balance \$ 4,623,701

R	e١	/e	n	u	e	•

<u> </u>	766 752	100.00%
5 664		0.74%
23		0.00%
-		
240		0.03%
760,825		99.23%
	240 - 23 <u>5,664</u>	240

Expenses:

	Total Expenses	<u>1,016,878</u>	100.00%
Monthly Payment to Fund 401	235,957		23.20%
Host Fee	16,750		1.65%
Credit Card Fees	5,279		0.52%
Hauling and Disposal	630,905		62.04%
Building / Facility Rent	105,718		10.40%
Professional Services and Supplies	-		0.00%
Refuse Tax	10,575		1.04%
Business and Occupational Service Tax	x 11,694		1.15%

Net Operating Loss (250,126)

Ending Fund 415 Balance \$ 4,373,575

Landfill Closure Reserve \$287,993

Following page 9 shows detailed listing of monthly transfer.
Incurred expenses were calculated based on our reported out-bound tonnage.

Note: This interim report is unaudited and intended for management purposes only. Totals may not foot due to rounding.

SOLID WASTE DISPOSAL DISTRICT FUND 415 2023

16.67% OF YEAR ELAPSED

	J	anuary	Fe	ebruary	М	larch		April	May		June		July	August	Septembe	r	October	November	December		Yearend	Y	TD TOTALS	BUDGET	% YTD/Budget
Revenue:		·											·	-								ı			
Solid Waste Sales and Services	\$	392,638	\$	760,825	\$	_	- \$	-	\$	-	\$ -	\$	-	\$ -	\$	-	\$ -	\$ -	\$		\$ -	\$	1,153,462	\$ 9,450,000	12.21%
Late Fees paid by Customers		230		240		-	-	-		-	-		-	-		-	-	-		-	-		470	1,500	31.33%
Accounts Receivable		-		-		-	-	-		-	-		-	-		-	-	-		-	-		-	-	
Petty Cash		-		-		-	-	-		-	-		-	-		-	-	-		-	-		-	-	
Over/Short		26		23		-	-	-		-	-	.	-	-		-	-	-		-	-		49	-	0.00%
Recycling/Misc. Revenue		943		5,664		-	-	-		-	-		-	1		-	-	-		-	-		6,607	90,000	7.34%
Total Revenue	\$	393,837	\$	766,752	\$	-	- \$	-	\$	-	\$ -	\$		\$ -	\$	-	\$ -	\$ -	\$	-	\$ -	\$	1,160,589	\$ 9,541,500	12.16%
Expenses:																						ı			
Credit Card Fees	\$	5,892	\$	5,279	\$	_	- \$	-	\$	-	\$ -	\$	-	\$ -	\$	-	\$ -	\$ -	\$		\$ -	\$	11,171	\$ 75,000	14.89%
Refuse Tax		11,609		10,575		-	-	-			-		-	-		-	-	-		-	-		22,185	-	
Business and Occupation Tax		13,408		11,694		-	-	-			-		-	-		-	-	-		-	-		25,102	166,976	15.03%
Repairs and Maintenance		-		-		-	-	-			-	.	-	-		-	-	-		-	-			25,000	0.00%
Professional Services		-		-		-	-	-			-		-	-		-	-	-		-	-	ı	-	6,000	0.00%
*Building/Facility Rent		-		105,718		-	-	-			-	.	-	-		-	-	-		-	-		105,718	634,308	16.67%
Hauling and Disposal		68,174		630,905		-	-	-			-	.	-	-		-	-	-		-	-		699,079	5,027,248	13.91%
Host Fee		16,750		16,750		-	-	-			-	-	-	-		-	-	-		-	-		33,500	201,000	16.67%
Utility Fund Contracted Services		225,907		235,957		-	-	-			-		-	-		-	-	-		-	-		461,864	3,335,082	13.85%
Total Expenses	\$	341,740	\$ 1	1,016,878	\$	-	- \$	-	\$	-	\$ -	\$	-	\$ -	\$	-	\$ -	\$ -	\$	-	\$ -	\$	1,358,618	\$ 9,470,614	14.35%
Net Operating Gain/Loss	\$	52,097	\$	(250,126)	\$	-	- \$	-	\$	-	\$ -	\$	-	\$ -	\$	-	\$ -	\$ -	\$	- :	\$ -	\$	(198,028)		

This spreadsheet is intended to compare the Solid Waste Disposal District YTD totals to the Solid Waste Disposal District budget. Fund 415 balance can be found on the Solid Waste Disposal District monthly report.

*Breakdown of building/facility rent: Central Transfer Station (CTS) monthly rent is \$51,000 and the East Lewis County Transfer Station (ELCTS) monthly rent is \$1859. CTS monthly rent payment increased from \$38,700 to \$51,000 in January 2010. \$38,700 goes toward a bond payment and \$12,300 is reserved in Solid Waste Fund 401 for capital improvements. Per BOCC Resolution #19-292, when the bond is fully paid in December 2024, the entire \$51,000 payment will be accounted for in the Solid Waste capital improvement reserve.

Solid Waste Utility Fund 401 Monthly Report February 2023

Revenue:			
Grants	-		0.00%
Reimbursement for Litter Program	-		0.00%
Misc Revenue	-		0.00%
Insurance Recovery	-		0.00%
Rent From Disposal District	3,718		1.55%
Payment From Disposal District	235,957		98.45%
	Total Revenue	239,675	100.00%
Expenses:			
Admin and Transfer Station Programs			
Salaries and Fringe Benefits	122,144		50.96%
Supplies / Small Tools / Equipment	1,702		0.71%
Fuel Consumed	2,992		1.25%
Professional Services	5,954		2.48%
Utilities	4,542		1.90%
Miscellaneous	587		0.24%
Equipment Rental	600		0.25%
Interfund Equipment	-		0.00%
Interfund Charges	-		0.00%
Crane and Site Maintenance	125		0.05%
Training / Travel / Subscription	-		0.00%
Recycling Program	13,536		5.65%
Litter Program	7,392		3.08%
Code Compliance Program	-		0.00%
Nuisance Abatement	-		0.00%
Landfill Closure Program	1,753		0.73%
Moderate Risk Waste Program	12,725		5.31%
Capital Improvements	65,623		27.38%
	Total Expenses	239,675	100.00%

Reserve Balances:		
Nusiance Abatement	\$	114,876
Crane (2023)		135,699
Capital (2010 to 2022)		748,254
Total Reserve Balance	Ś	998,829
	<u> </u>	200,0_0

Note: This interim report is unaudited and intended for management purposes only. Totals may not foot due to rounding.

Net Operating Income \$

SOLID WASTE UTILITY FUND 401 2023

16.67% OF YEAR ELAPSED

	January	February	March	April	May	June	July	August	September	October	November	December	Yearend	YTD TOTALS	BUDGET	% YTD/Budget
_																
Revenue:																
WRRED and LSWFA Grant	\$ -	\$ -	\$ -	\$ -	\$ -	\$ -	\$ -	\$ -	\$ -	\$ -	\$ -	\$ -	\$ -	\$ -	\$ 172,000	0.00%
Litter Grant	-	-	-	-	-	-	-	-	-	-	-	-	-	-	12,600	0.00%
Rent From Disposal District	-	3,718	-	-	-	-	-	-	-	-	-	-	-	3,718	22,308	16.67%
Reimbursement from Litter Crew		-	-	-	-	-	-	-	-	-	-	-	-		175,559	0.00%
Payment From Disposal District	225,907	235,957	-	-	-	-	-	-	-	-	-	-	-	461,864	3,335,082	13.85%
Total Revenue	\$ 225,907	\$ 239,675	\$ -	\$ -	\$ -	\$ -	\$ -	\$ -	\$ -	\$ -	\$ -	\$ -	\$ -	\$ 465,582	\$ 3,717,549	12.52%
_																
Expenses:																
Salary and Benefits	\$ 123,397	\$ 122,144	\$ -	\$ -	\$ -	\$ -	\$ -	\$ -	\$ -	\$ -	\$ -	\$ -	\$ -	\$ 245,541		14.30%
Supplies/Small Tools and Equipment	1,091	1,702	-	-	-	-	-	-	-	-	-	-	-	2,793	60,500	4.62%
Fuel Consumed	-	2,992	-	-	-	-	-	-	-	-	-	-	-	2,992	64,500	4.64%
Professional Services	16,277	5,954	-	-	-	-	-	-	-	-	-	-	-	22,231	299,847	7.41%
Utilities	461	4,542	-	-	-	-	-	-	-	-	-	-	-	5,002	34,500	14.50%
Miscellaneous	1,394	587	-	-	-	-	-	-	-	-	-	-	-	1,980	19,188	10.32%
Equipment Rental	600	600	-	-	-	-	-	-	-	-	-	-	-	1,200	15,250	7.87%
Equipment Rental Interfund	-	-	-	-	-	-	-	-	-	-	-	-	-	-	225,408	0.00%
Interfund Charges	-	-	-	-	-	-	-	-	-	-	-	-	-		96,433	0.00%
Crane and Site Maintenance	2,457	125	-	-	-	-	-	-	-	-	-	-	-	2,582	219,000	1.18%
Training and Travel			-	-	-	-	-	-	-	-	-	-	-		1,499	0.00%
Recycling Program	13,813	13,536		-	-	-	-	-	-	-	-	-	-	27,348	183,645	14.89%
Landfill Closure	1,689	1,753	-	-	-	-	-	-	-	-	-	-	-	3,442	104,681	3.29%
Code Compliance Support	-	-	-	-	-	-	-	-	-	-	-	-	-	-	100,000	0.00%
Nusiance Abatement			-	-	-	-	-	-	-	-	-	-	-			0.00%
Litter Program	7,395	7,392	-	-	-	-	-	-	-	-	-	-	-	14,787	234,199	6.31%
Moderate Risk Waste	7,332	12,725	-	-	-	-	-	-	-	-	-	-	-	20,057	256,945	7.81%
Capital Improvements/Repairs	-	65,623	-	-	-	-	-	-	-	-	-	-	-	65,623	35,000	187.50%
Total Expenses	\$ 175,907	\$ 239,675	\$ -	\$ -	\$ -	\$ -	\$ -	\$ -	\$ -	\$ -	\$ -	\$ -	\$ -	\$ 415,579	\$ 3,667,550	11.33%
Net Operating Gain/Loss	\$ 50,000	\$ -	\$ -	\$ -	\$ -	\$ -	\$ -	\$ -	\$ -	\$ -	\$ -	\$ -		\$ 50,000		

CRANE RESERVE PAYMENT

This sheet is intended to compare Solid Waste Utility YTD to the Solid Waste Utility Budget. Fund 401 reserve balances can be found on the Solid Waste Utility report.