

Budget Department

351 NW North Street Chehalis WA 98532

2016 Budget in Brief

AS ADOPTED BY THE BOARD OF COUNTY COMMISSIONERS ON DECEMBER 7, 2015

This document is compiled by the Budget Department staff and is a "brief" overview of the Lewis County 2016 Budget. The intent of this document is to provide citizens of Lewis County insight into the overall cost of services provided by county government along with the funding sources necessary to provide those services.

> Prepared by: Steve Walton, Budget Administrator Becky Butler, Budget Analyst Cheryl Millman, Budget Technician

2016 Board of County Commissioners

Edna J. Fund, First District

P.W. Schulte, Second District

Gary Stamper, Third District

COUNTY MISSION STATEMENT

"To preserve and enhance the quality of life in Lewis County through government leadership, service, education and administration"

This document is available on the county website <u>www.lewiscountywa.gov.</u> For any questions concerning this document please contact Steve Walton, Budget Administrator at 360-740-1209.

EXECUTIVE SUMMARY

Per RCW 36.40, this document provides an overview of the 2016 Budget as adopted by the Board of County Commissioners on December 7, 2015. The final figures include approved requests to exceed respective expenditure limitations originally provided to General Fund offices/departments. Decisions were made on those requests after all budget meetings were concluded.

The following meetings were held on the 2016 budget.

- * October 5 at 10:00 a.m. Public Hearing for Preliminary Budget
- * November 16 at 5:30 p.m. Public presentation of the 2016 Budget
- * December 7 at 10:00 a.m. Adoption of Final Budget

These meetings were held at the Historic Courthouse in the Board of County Commissioners (BOCC) Hearing Room, located on the 2nd floor.

General Fund/Current Expense:

REVENUES:

For 2016, the total anticipated revenue from General Fund offices and departments is \$33,606,787, which is an increase of \$1,159,321 over the 2015 Adjusted Budget.

Year-end 2015 General Fund revenue is estimated to total \$33,578,042. This is \$1.1million over the current 2015 Adjusted Budget and is largely due to sales tax coming in higher than anticipated. Other increases include unanticipated revenue such as County Assistance from the State.

EXPENDITURES:

For 2016, expenditures for the General Fund are budgeted to be \$36,134,414, which is an increase of \$344,874 over the 2015 Adjusted Budget. Departments and offices within the General Fund were given a 2016 budget limitation amounting to a 1% increase over the 2015 Adopted Budget for operations (supplies, capital expenditures, etc.) plus increases related to salaries, benefits, and internal service fund rates. Requests for increases above the initial assigned limitation were discussed with respective departments and offices during budget meetings in September and October, and if approved, were included in the Final Budget.

Year-end 2015 expenditures are estimated to total \$34,238,009, a decrease of \$1.5 million from the 2015 Adjusted Budget of \$35,789,540. While various sources within the budget contribute to this expenditure decrease, the largest contributors stem from vacant budgeted positions and a decrease in indigent defense cost. This "savings" will rollover into the General Fund reserves for use in 2016.

Steve Walton Budget Administrator

Other Funds:

REVENUES:

For 2016, the total anticipated revenue for various Other Funds is \$70,902,219, which is an increase of \$1.3 million compared to the 2015 Adjusted Budget. The increase in revenue is attributed to Public Works projects scheduled to be completed in 2016. Also, the Packwood Airport Runway project began in 2015 and is projected to continue through 2016. This project is primarily grant-funded through the Federal Aviation Administration (FAA) with the associated revenue anticipated to be received in 2016.

The year-end projection for 2015 Other Funds revenue is currently estimated to be \$64,619,079, which is a decrease of \$4.9 million compared to the current 2015 Adjusted Budget. The decrease is mainly attributed to Public Works Capital projects, which were budgeted in 2015, but will be partially received in 2016. The balance of the decrease stems from the Packwood Airport Runway Project, which was budgeted partially in 2015 and will now carry over to the 2016 budget year. This project accounts for \$1.6 million of the decrease.

EXPENDITURES:

For 2016, expenditures for Other Funds are budgeted to be \$70,534,212, which is a decrease of \$5.4 million from the 2015 Adjusted Budget. The decrease stems from the reasons listed above, as well as other County capital projects, and the refunding of debt service in 2015. The 2015 year-end expenditures are estimated to total \$69,048,452. This is a decrease of \$6.9 million from the 2015 Adjusted Budget of \$75,983,767. This decrease in estimated expenditures is mainly associated with the non-completion of the capital projects listed above along with economic development projects in the Distressed Counties Fund that will rollover into the 2016 budget year.

TOTAL COUNTY BUDGET

The 2016 Budget includes 48 separate funds, each with their own restrictions and legal requirements for their use. The General Fund alone includes 29 departments.

The total anticipated revenue for 2016 is \$104,509,006 and the expenditure budget has been set at \$106,668,626 for all funds. Previously received revenue held in reserve in the amount of \$2,159,620 is used to balance the 2016 budget.

LEWIS COUNTY BUDGET Q&A

1- Q How much is the 2016 Expenditure Budget?

A The total 2016 Budget is \$106,668,626. The total budget is divided among two different fund categories: 1) the General Fund/Current Expense and, 2) Other Funds. The General Fund/Current Expense portion of the budget, which is the county's primary fund that accounts for current government operations, totals \$36,134,414. The Other Funds portion of the budget totals \$70,534,212. Other Funds include dollars that are restricted in the manner and/or purpose in which they can be spent either by RCW or grant guidelines, etc.

2- Q Where does the county get money to provide public services?

A The County gets revenue from a variety of sources.

Property taxes, sales taxes, real estate excise taxes, fuel taxes, and timber taxes are the main sources of revenue. State and federal revenues are mainly grants from the state and federal government.

Other revenue sources include permit fees, court fines, payments for licenses, and other goods and services.

3- Q What is the Current Expense Fund?

A The Current Expense Fund, also referred to as the General Fund, is the county's primary fund that accounts for current government operations. This fund is used to account for all resources not required to be accounted for in another fund. Current Expense is comprised of 29 separate budgets and supports departments and offices such as the Board of County Commissioners (BOCC), Auditor, Treasurer, Sheriff, Jail, Prosecutor, District and Superior Courts, general administration of the county, and many other activities for which another type of fund is not required.

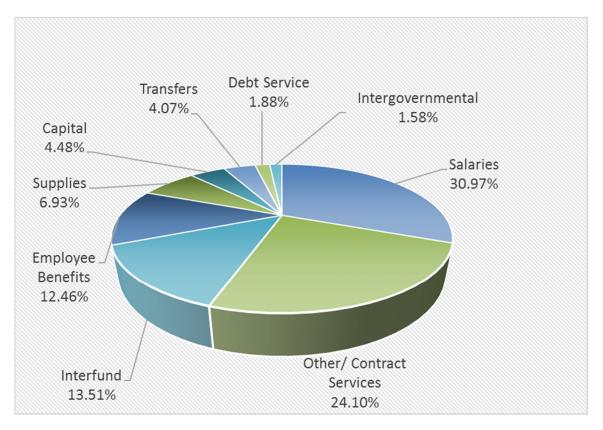
4- Q What are Other Funds?

A Other Funds include dollars that are restricted in the manner and/or purpose in which they can be spent either by RCW or grant guidelines, etc. Herein lies the key distinction between these funds and funds in the Current Expense/General Fund. In the Other Funds category, there are 47 separate budgets that include special revenue, debt service, capital projects, enterprise, and internal service funds.

- 5- Q Where does the majority of the county budget go?
 - A Salaries and benefits: \$46,319,683.00

Professional services: \$25,724,312.00

County operating supplies and road maintenance costs including rock and fuel cost: \$7,389,262.00



- 6- Q How much of the budget is spent on salaries and employee benefits?
 - A \$46,319,683 or 43.4% of the County Budget is for Salaries and Benefits in 2016.
- 7- Q How many staff are employed by the county?
 - A There are 547.92 budgeted positions or FTE's for 2016, not including casual workers.

8- Q How is the budget developed?

A State law establishes the general requirements of Lewis County's budget process. By law, many revenues must be spent in specific ways. This limits how the County can spend or cut costs to balance the budget. The Budget Department facilitates development of the budget. All department heads and elected officials develop and submit their budget requests by early August. After their requests are reviewed, the Budget Administrator submits a Preliminary Budget to the Board of Lewis County Commissioners (BOCC) in early September. From there, the BOCC meets with each department director and elected official to discuss their respective preliminary budgets. Two public hearings and one evening presentation are held prior to adoption of the Final Budget. Department and elected official preliminary budget requests are published in the local libraries and colleges. The Auditor's Office maintains legal responsibility and authority for overseeing and controlling the expenditure of money once it has been budgeted by the BOCC.

9- Q What opportunity do citizens have to influence the county budget?

A Public meetings are held on the first Monday in October, Mid-November, and the first Monday in December and there is also an opportunity to comment on the budget during an evening presentation in mid-November. The Board of County Commissioners meet at 10:00 A.M. every Monday morning except for holidays in the Historic Courthouse located at 351 NW North St. in Chehalis. Information is also available in the Budget Department located in the Historic Courthouse in Chehalis. For specific dates regarding the current year budget cycle please refer to the budget calendar on page 23 of this Document.

10- Q How is the county organized?

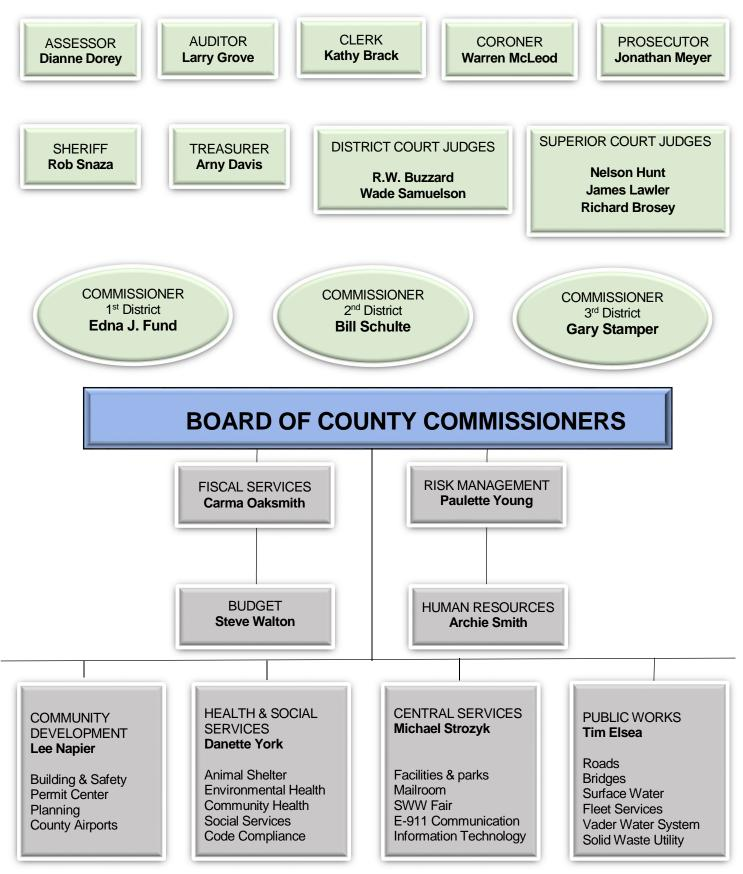
A The voters of Lewis County elect 15 officials, including three county commissioners, three Superior Court judges, two District Court judges, an assessor, a treasurer, an auditor, a prosecuting attorney, a sheriff, a coroner and a county clerk.

The Board of County Commissioners (BOCC) hires directors and administrators to oversee the other non-elected departments: Budget, Community Development, Central Services, which includes E-911 Communication, Facilities, Information Technology, and the Southwest Washington Fair. Other departments under the BOCC include Public Health and Environmental Services, Fiscal Services, Human Resources, Risk Management, Public Works, and Weed Control Services.

11- Q Is the County's budget balanced?

A The County Budget is balanced using funds held in reserve as needed. The reserve fund is comprised of revenues received in previous years.

Lewis County Organizational Chart



GUIDE TO LEWIS COUNTY GOVERNMENT

EDNA J. FUND, Commissioner P.W. SCHULTE, Commissioner **GARY STAMPER, Commissioner**

The Board of County Commissioners is the general legislative authority for the county and, as such, approves the annual appropriations for all county functions. The board also has quasi-judicial duties as the appeals body for some actions relating to the regulations of property division and land development.

DIANNE DOREY, Assessor

The Assessor is responsible for the administration of state laws relating to assessment of real and personal property. The Assessor determines fair market value of taxable property. The Assessor's records regarding property ownership and value, legal descriptions and mapping are available to the public.

LARRY GROVE, Auditor

The Auditor is responsible for examining all county financial transactions to ensure adequate coverage and proper reporting of expenditures for county funds, as well as completion of Financial Statements. The Auditor acts as county recorder and issues marriage licenses. The Auditor is a sales agent to the Dept. of Licensing for motor vehicles in the county and conducts all general and special elections while serving as the registrar of voters for the county.

KATHY BRACK, Clerk

The County Clerk is the record management administrator and financial officer of the Superior Court for the county. The Clerk also acts as a quasi-judicial officer for the issuance of various documents, draws and maintains jury panels and collects statutory fees for litigations and fines.

WARREN McLEOD, Coroner

The Coroner is responsible for providing autopsy services and lab and toxicology services for all necessary cases. The Coroner determines the cause of death, processes and signs the death certificate, responds to the scene of deaths within the county, conducts investigations, protects the decedent's property, locates the next of kin, and cooperates with public officials and law enforcement agencies.

WADE SAMUELSON, District Court Judge **R.W. BUZZARD. District Court Judge**

The District Court is the lower level of the trial court system. District Court judges decide civil damage cases where the amount at issue is no more than \$75,000 and criminal cases that carry a maximum term of imprisonment of no more than one year.

JONATHAN MEYER, Prosecuting Attorney

The Prosecuting Attorney prosecutes all criminal matters for Lewis County and serves as legal advisor to the county departments and officials. The Prosecutor reviews all county legal documents. The office administers the crime victim/witness assistance programs and provides support enforcement services for the state and receives state and federal reimbursement.

ROB SNAZA, Sheriff

The Sheriff's Office is responsible for law enforcement, crime prevention, confinement of prisoners, the serving of civil and legal processes and emergency operations. The office is also responsible for traffic control on county roads, safe operations of watercraft on inland waters, and search and rescue.

RICHARD BROSEY, Superior Court Judge NELSON HUNT, Superior Court Judge JAMES LAWLER, Superior Court Judge

Superior Courts are the highest-level trial courts. They are empowered to hear civil and felony criminal cases. The Superior Court has all administrative responsibilities for the Juvenile Court and Drug Court.

(360) 740-1376

(360) 740-1200

(360) 740-1200

(360) 740-1423

(360) 740-1300

(360) 740-1333

(360) 740-1333

(360) 740-1333

(360) 740-1397

(360) 740-1120 (360) 740-1120 (360) 740-1120

(360) 740-1111

(360) 740-1156

LEWIS COUNTY - 2016 BUDGET

ARNY DAVIS, Treasurer

The Treasurer is custodian of all county money and investments. The Treasurer also serves as ex-officio Treasurer and Chief Investment Officer for other taxing and assessment districts and governmental entities. The Treasurer is responsible for collection and distribution of taxes and other revenues for each of the entities for which they act as Treasurer. The Treasurer manages cash flow and is responsible for managing debt service.

LEE NAPIER, Community Development Director

The Community Development Department manages the building permit process, provides for field inspection of construction and fire-related inspection, and includes activity related to planning. The department is also responsible for the operations of the Packwood and Ed Carlson Memorial Airports.

MICHAEL STROZYK, Central Services Director

The Central Services Department is responsible for the operation of the Facilities Division, the Southwest Washington Fair, and the Information Services Division. The department also operates the Communications Division and Radio, which supports county emergency fire and police needs for which other entities can contract for services.

DANETTE YORK, Health & Social Services Director

The Health and Social Services Department provides the administration for Public Health, the Animal Shelter, Veterans Relief, Social Services, and Code Compliance.

TIM ELSEA, Public Works Director

The Public Works Department is responsible for the County Road Fund including physical environment, road maintenance, road construction, and administration. This department is also responsible for the operations of the Solid Waste and Fleet Services Divisions.

CARMA OAKSMITH, Fiscal Administrator

The Fiscal Department is responsible providing fiscal services and grant administration to all departments under the BOCC.

STEVE WALTON, Budget Administrator

The Budget Department is responsible for the development and implementation of the county budget.

PAULETTE YOUNG, Risk & Safety Administrator

The Risk Management Department is responsible for the administration of the county's Risk Management Program and its various insurance programs.

ARCHIE SMITH, Human Resources Administrator

The Human Resources (HR) Department performs two centralized functions on behalf of the Board of County Commissioners (contract negotiations and oversight of the classification and compensation system) and basic HR assistance to all county offices and departments. The office also provides consultative services to departments on all HR issues.

(360) 740-1232

(360) 740-1115

(360) 740-1464

(360) 740-1148

(360) 740-2660

(360) 740-1383

(360) 740-1209

(360) 740-2747

(360) 740-1279

- 9 -

FINANCIAL STRUCTURE OF COUNTY BUDGET

The Lewis County accounting and budget structure is based upon Governmental Fund Accounting to ensure legal compliance and financial management for various restricted revenues and program expenditures. Fund accounting segregates certain functions and activities into separate self-balancing 'funds' created and maintained for specific purposes (as described below). Resources from one fund used to offset expenditures in a different fund are budgeted as a transfer.

The Lewis County budget is organized in a hierarchy of levels, each of which is defined below:

- **Fund** An accounting entity used to record the revenues and expenditures of a governmental unit, which is designated for the purpose of carrying on specific activities or attaining certain objectives. For example Fund 121, the Community Development Fund, is designated for the purposes of planning, permitting and building projects in the county.
- **Department** Designates a major department of county operations, e.g., Central Services or Human Resources.
- **Program** A specific distinguishable line of work performed by the department, for the purpose of accomplishing a function for which government is responsible. For example, "Traffic Control" is included within the Sheriff's Office.
- **Object** The appropriation unit (object of expenditure) is the level of detail used in the budget to sort and summarize objects of expenditure according to the type of goods or services being purchased, e.g., salaries, supplies.

FUND DESCRIPTIONS:

GOVERNMENTAL FUND TYPES

General Fund/Current Expense – The General Fund is the county's primary fund that accounts for current government operations. This fund is used to account for all resources not required to be accounted for in another fund. The General Fund supports departments and offices such as the BOCC, Auditor, Treasurer, Sheriff, Jail, Prosecutor, District and Superior Courts, general administration of the county, and many other activities for which another type of fund is not required.

Special Revenue Funds – Special Revenue Funds are used to account for revenues, which are legally or administratively restricted for special purposes. These funds receive revenues from a variety of sources, including federal and state grants, taxes, and service fees. These revenues are dedicated to carrying out the purposes of the individual special revenue fund. Examples of revenues that must be spent on specific purposes are restricted funds to be used for Roads, Community Development, Veterans Relief, Emergency Management, Public Health, etc.

Debt Service Funds – Debt Service Funds account for resources used to repay the principal and interest on general purpose long-term debt not serviced by the Enterprise Funds.

Capital Project Funds – Capital Project Funds pay for major improvements and construction. Revenues for Capital Funds consist of contributions from operating funds, bond proceeds and Real Estate Excise Tax (REET). These revenues are usually dedicated to capital purposes and are not available to support operating costs.

PROPRIETARY FUND TYPES

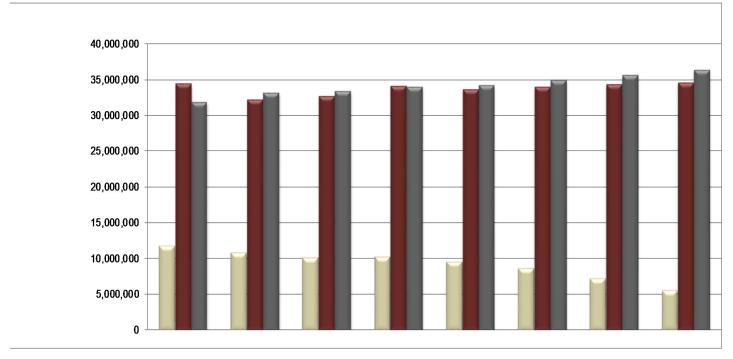
Enterprise Funds – Enterprise Funds are used to account for operations that are financed and operated in a manner similar to business enterprises. They are established as fully self-supporting operations with revenues provided primarily from fees, charges, or contracts for services. The county maintains Enterprise Funds to account for the operations of Solid Waste, Water/Sewer, and the Airports.

Internal Service Funds – Internal Service Funds are used to account for operations similar to those accounted for in Enterprise Funds, but these funds provide goods or services to other departments on a cost reimbursement basis. The county maintains Internal Service Funds to account for Information Technology, Fleet Management, Facilities, and Risk Management activities.

Fiduciary Funds - Fiduciary, or Trust Funds, are used to account for assets held by the county in a trustee capacity and cannot be used to support county operations or programs.

2016~2018 FINANCIAL FORECAST- Each year the county develops a future-year financial forecast for the General Fund. Previous years' actual data, current year-end estimates provided by Offices and Departments, and local economic indicators serve to help establish revenue and expenditure trends and the most accurate forecast possible. However, as with any financial forecast, past performance does not guarantee a future outcome. Table 1 below illustrates actual Current Expense fund balances, revenues, and expenditures from past years, 2015 year-end estimates, and projections for 2016 through 2018.

 Table 1 - Projections for 2016 through 2018 are based on a 1% increase in revenue and a 2% increase in expenditures over the 2015 Estimated Year-End totals.



Beg. Fund Balance	2011 Actual 9,255,566	2012 Actual 11,786,942	2013 Actuals 10,753,889	2014 Actuals 10,059,805	2015 Estimated Year End 10,221,825	2016 Forecast 9,561,858	2017 Forecast 8,552,912	2018 Forecast 7,184,648
Revenue	34,385,733	32,139,601	32,688,758	34,094,064	33,578,042	33,913,822	34,252,961	34,595,490
Expenditures	31,854,357	33,172,654	33,382,843	33,932,043	34,238,009	34,922,769	35,621,225	36,333,649
Ending Fund Balance	11,786,942	10,753,889	10,059,805	10,221,825	9,561,858	8,552,912	7,184,648	5,446,489
Change in Reserves	2,531,376	-1,033,053	-694,085	162,021	-659,967	-1,008,947	-1,368,264	-1,738,1 59

GENERAL FUND REVENUE

The following table shows revenues by office/department. Most General Fund revenue is collected by the Treasurer's Office. The revenue, which is directly related to offices and departments is also shown.

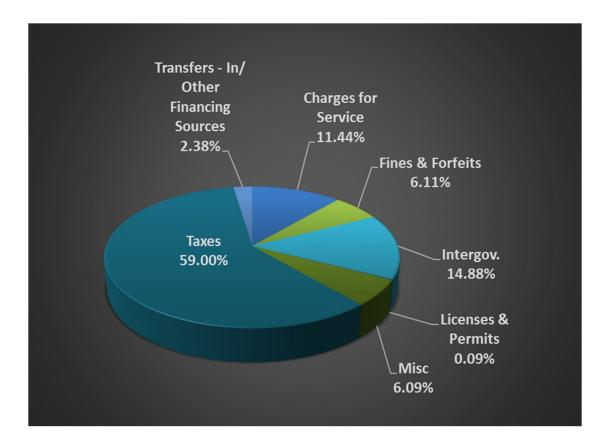
REVENUE						
Fund/Dep	t. General Fund Dept. Name	2013	2014	2015 Estimated Year End	2016 Final Budget	2015 Est. Year End vs. 2016 Final
001-000	Non-Departmental	-				-
001-101	Board of County Commissioners	615,908	615,666	614,170	614,115	(55
001-102	Auditor	664,769	561,048	571,442	574,462	3,020
001-103	*Auditor - Elections	116,822	85,157	159,080	147,010	(12,070
001-104	Assessor	1,631	1,482	1,615	1,500	(115
001-105	Board of Equalization	-	-	-	-	-
001-106	Treasurer	23,901,937	25,579,264	25,212,257	25,224,940	12,683
001-107	Clerk	672,051	712,878	630,265	632,938	2,673
001-108	Superior Court	33,062	36,802	21,984	18,604	(3,380
001-109	District Court	1,720,939	1,730,652	1,810,666	1,821,550	10,884
001-110	**Prosecuting Attorney	963,834	668,821	647,323	642,272	(5,051
001-112	Self Insurance	88,593	94,600	96,266	99,159	2,893
001-114	Public Defense/Trial Ct Improve	254,762	259,194	254,400	254,400	-
001-115	Civil Service	490	340	300	300	-
001-116	Disability Board	-	-	-	-	-
001-117	State Examiner	-	-	-	-	-
001-118	WACO & WASC	-	-	-	-	-
001-120	Human Resources	104,933	110,641	107,747	106,047	(1,700
001-121	Fiscal	554,926	637,643	520,794	553,784	32,990
001-122	Boundary Review Board	100	250		-	-
001-123	Central Services	100,000	100,530	100,000	100,000	-
001-201	***Sheriff	281,040	272,225	360,117	401,911	41,794
001-202	Jail	1,800,775	1,801,057	1,485,583	1,581,400	95,817
001-203	Juvenile	591,338	559,651	575,080	585,560	10,480
001-302	Weed Control	58,318	72,125	42,791	44,318	1,527
001-303	Air Pollution	-	-	500	550	50
001-304	****Animal Shelter	124,879	139,127	268,373	133,000	(135,373
001-601	Coroner	16,229	35,279	73,628	44,785	(28,843
001-701	WSU Extension	21,422	19,631	23,934	24,182	248
001-901	Transfers	-			-	-
	Total General Fund Revenue	32,688,758	34,094,064	33,578,315	33,606,787	28,472

*Fluctuations in the revenue in the Auditor - Elections department from year to year is based on the timing of the Elections

Decrease in revenue in the Prosecutors department after 2013 is due to the reduction of charged services to other county departments *Increase in the Sheriff revenue in 2016 is due to increased contract services to small cities in Lewis County

****Decrease in Animal Shelter revenue from the estimated 2015 year end is due to a large bequest received in 2015.

REVENUE - GENERAL FUND BY TYPE



This chart shows the % of revenue for General Fund/Current Expense by type.

- Taxes cover 59% of the operating costs. This revenue remains relatively flat.
- There is a property tax growth limitation of 1% over the previous year or the rate of the Implicit Price Deflator (IPD).
- Miscellaneous revenue, which is mainly interest, has decreased by millions during the recession as interest rates have dropped significantly.

EXAMPLES OF REVENUE BY TYPE:

Taxes: License and Permit: Intergovernmental: Charges for Services:

Fines and Forfeitures: Miscellaneous Revenue: Other Financing Sources: Property, sales, timber Marriage licenses, motor vehicle licenses and election fees Grants and pass through revenue for specific programs Funds paid for services rendered to outside agencies, the largest of which is contract prisoner care Mainly funds collected by District Court Interest on investments, interest on late payments Forest Board Yield revenue

GENERAL FUND EXPENDITURES

The following table shows expenditures by office/department.

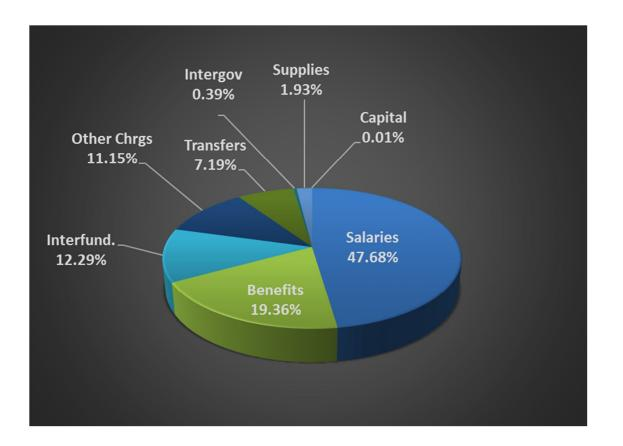
EXPENDITURES

Fund/Dept.	General Fund Dept. Name	2013	2014	2015 Estimated Year End	2016 Final Budget	2015 Est. Year End vs. 2016 Final
001-000	Non-Departmental	-				-
001-101	*Board of County Commissioners/Budget	584,252	640,228	916,004	943,736	27,732
001-102	Auditor	1,153,183	1,249,016	1,231,062	1,247,585	16,523
001-103	Auditor - Elections	252,757	282,793	299,669	304,397	4,728
001-104	Assessor	1,623,595	1,583,627	1,732,059	1,717,315	(14,744)
001-105	Board of Equalization	9,673	10,211	13,594	15,238	1,644
001-106	Treasurer	767,677	813,380	795,991	810,405	14,414
001-107	Clerk	1,023,918	1,094,403	1,045,206	1,145,424	100,218
001-108	Superior Court	1,208,075	1,262,555	1,258,438	1,312,618	54,180
001-109	District Court	1,580,382	1,565,753	1,631,080	1,771,753	140,673
001-110	Prosecuting Attorney	2,707,300	2,824,225	2,866,030	3,092,126	226,096
001-112	Self Insurance	191,866	199,622	205,342	206,862	1,520
001-114	Public Defense/Trial Ct Improve	1,316,428	1,200,726	1,009,932	1,262,900	252,968
001-115	Civil Service	12,452	25,378	16,256	16,202	(54)
001-116	Disability Board	-	-	1,800	1,800	-
001-117	State Examiner	33,098	25,003	40,000	40,000	-
001-118	WACO & WASC	22,824	23,842	23,843	27,000	3,157
001-120	Human Resources	204,396	214,989	249,500	253,876	4,376
001-121	Fiscal	884,438	860,256	673,736	698,319	24,583
001-122	Boundary Review Board	2,731	6,451	-	6,537	6,537
001-123	Central Services	139,410	144,380	148,802	149,613	811
001-201	Sheriff	6,693,707	6,866,817	6,944,723	7,219,779	275,056
001-202	Jail	6,319,817	6,391,738	6,419,168	7,028,069	608,901
001-203	Juvenile	2,877,213	2,913,647	2,995,891	3,044,667	48,776
001-302	Weed Control	155,733	178,080	163,352	172,514	9,162
001-303	Air Pollution	14,486	14,444	14,539	15,000	461
001-304	Animal Shelter	321,038	351,413	348,805	346,931	(1,874)
001-601	**Coroner	369,884	419,485	472,825	445,166	(27,659)
001-701	WSUExtension	209,674	216,535	225,436	241,058	15,622
001-901	Transfers	2,702,835	2,553,046	2,494,926	2,597,524	102,598
	Total General Fund Expenditures	33,382,843	33,932,043	34,238,009	36,134,414	1,896,405

* Increase in expenditures for the Board of County Commissioners due to the budget staff moving under the BOCC from fiscal services

** Increase in Coroner expenditures in 2015 are cost associated with the Paul Coverdell Grant

EXPENDITURES – GENERAL FUND BY TYPE

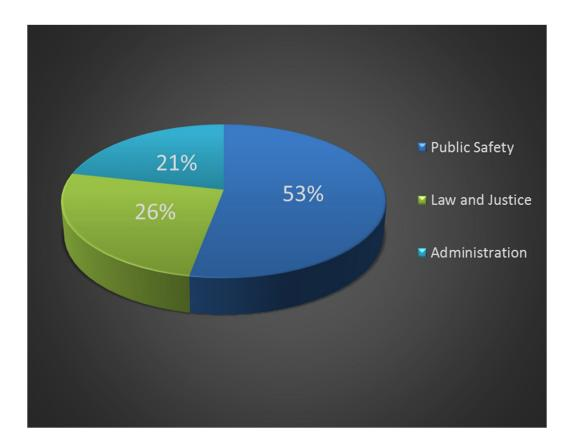


Salaries and benefits make up 67.1% of the General Fund/Current Expense budget

EXAMPLES OF EXPENDITURE BY TYPE:

Salaries: Benefits:	Salary, wages, overtime and extra help (casual) FICA, health, industrial insurance and retirement
Supplies:	Office and operating supplies, small tools and minor equipment
Professional Services:	Communication, travel, advertising, operating rentals, insurance, utilities, and repairs and maintenance
Intergovernmental:	Payments made to outside agencies for dispatch fees, Washington State Patrol scale certifications, reimbursement payments for WSU extension
Capital:	Copiers, printers
Inter-fund:	Payments made to Internal Service Funds. (Information Technology, Facilities, Fleet Services, Fiscal, Human Resources and Risk)
Transfers:	Transfers to Public Health, Emergency Management, Community Development, etc.

EXPENDITURES – GENERAL FUND BY FUNCTION



This graph shows the type of General Fund/Current Expense functions performed by the county and the cost percentage for each function.

Combined Law and Justice and Public Safety uses 79% of the operating fund budget

EXAMPLES OF EXPENDITURES BY FUNCTION:

Public Safety:	Sheriff, Jail, Juvenile Detention and Civil Service
Law and Justice:	Superior and District Court, Clerk's Office, Prosecuting Attorney's Office,
	Indigent Defense
Administration:	BOCC, Auditor, Treasurer, Assessor, Risk, Central Services
	Administration, Budget/Fiscal Services, Human Resources, Weed
	Control & WSU

OTHER FUNDS REVENUE

The following table shows revenue by Fund.

REVENUE

Fund #	Fund Description	2013	2014	2015 Estimated Year End	2016 Final Budget	2015 Est. Year End vs. 2016 Final
	Emergency Mgmt.	302,472	227,599	269,143	261,969	(7,174)
	Veterans Relief	168,122	171,990	164,125	158,180	(5,945)
	Social Service	3,124,912	2,764,865	2,836,831	2,517,274	(319,557)
	Law Library	73,877	69,588	64,000	67,000	3,000
	SWW Fair	898,923	1,041,653	1,104,238	939,850	(164,388)
	Communications	2,450,429	2,559,155	2,590,527	2,668,631	78,104
	Treasurer's O&M	143,805	158,943	144,460	144,800	340
	Drug Control	21,660	24,942	22,182	20,000	(2,182)
	CD-MH-TC (Mental Health Tax Fund)	1,098,763	1,195,232	1,210,111	1,210,000	(111)
	Self Insurance	3,779	3,988	3,650	3,650	(111)
	*Roads	22,694,411	20,691,795	20,533,639	28,682,767	8,149,128
	Community Development	2,101,768	1,670,441	1,610,337	1,627,300	16,963
	Flood Authority	193,422	383,513	196,775	310,775	114,000
	Forest Counties	193,422	303,313	190,775	510,775	114,000
	Chehalis River Basin Sub Zone Dist.	15,000	47,000	32,000	- 27,000	(5,000)
	Cowlitz River Basin Sub Zone	15,000	47,000	32,000	27,000	(5,000)
	Paths & Trails	- 16,509	- 15,768	- 13,204	- 13,881	- 677
	Distressed Counties	1,007,572	1,102,058			
				1,176,700 12,000	1,167,000	(9,700)
-	E-Reet Technology	30,886	17,848	,	12,000	-
	Victim Witness	-	85,472	86,459	86,600	141
	Dispute Resolution Com Dev Block Grant	48,870	44,809	39,431	40,600	1,169
		-	-	-	20,000	20,000
	Grant Award	43,656	36,507	39,194	35,000	(4,194)
	Election Reserve	20,536	6,702	9,191	6,880	(2,311)
	Auditor's O&M	121,096	97,316	97,077	104,400	7,323
	Criminal Drug Invt Trust	65,206	96,139	33,153	20,200	(12,953)
	Sheriff's Airplane	38,000	-	-	-	-
	Gambling & Fraud Enforcement	63	(2)	-	-	-
	Public Health	2,403,653	2,537,457	2,523,440	2,356,148	(167,292)
	SWWF Cumulative Reserve	0	0	-	075.050	-
	Tourism Promotion	253,186	282,440	275,300	275,250	(50)
199	Senior Services	480,425	474,417	565,217	639,399	74,182
	Total Special Revenue Funds	37,821,014	35,807,635	35,652,384	43,416,554	7,764,170
	1999 Debt Service	6	-	-	-	-
	Debt Service	526,006	519,453	517,053	-	(517,053)
	Bond Redemption	456,815	443,925	443,775	447,525	3,750
	Bond Redemption-CC Airport	316,206	316,206	316,207	316,207	-
	2011 Debt Service -Vader	-	15,847	7,972	-	(7,972)
	2012 Debt Service	716,401	711,150	711,450	711,550	100
215	2015 Debt Service	-	-	3,780,000	480,514	(3,299,486)
	Total Debt Service Funds	2,015,434	2,006,581	5,776,457	1,955,796	(3,820,661)

OTHER FUNDS REVENUE- CONTINUED

I.

						2015 Est. Year
				2015 Estimated	2016 Final	End vs. 2016
	Fund Description	2013	2014	Year End	Budget	Final
-	Land Acquisition	51,156	10,554	103,700	52,575	(51,125)
306	Vader Water System Improvements	35,822	12,676	35,485	350,000	314,515
310	Capital Facilities Plan	2,386,953	2,459,504	3,337,986	2,254,636	(1,083,350)
	Total Capital Funds	2,473,931	2,482,734	3,477,171	2,657,211	(819,960)
401	Solid Waste	2,262,567	2,236,168	2,203,411	2,248,953	45,542
405	Packwood Airport	14,735	91,410	229,000	3,452,500	3,223,500
407	South County Airport	265,616	261,600	197,050	348,050	151,000
410	Water/Sewer	93,702	47,201	26	49	23
415	Solid Waste Disp Dist #1	4,853,924	5,241,679	5,271,799	5,346,650	74,851
420	Vader Water System Utility	-	235,521	290,000	290,000	-
	Total Enterprise Funds	7,490,544	8,113,579	8,191,286	11,686,202	3,494,916
*501	ER&R	4,929,820	5,934,405	4,080,633	3,767,572	(313,061)
505-178	Risk Mgmt General Liability	1,353,226	1,335,937	1,110,884	926,497	(184,387)
505-179	Risk Mgmt ADA	-	-	-	-	-
505-181	Risk Mgmt Unemployment	100,739	5,853	4,948	5,700	752
505-182	Risk Mgmt LEOFF 1 PRB	49,225	110,307	104,830	104,770	(60)
505-184	Risk Mgmt Auto Phys Damage	302,676	280	-	170	170
	Pits & Quarries	565,514	374,603	800,000	800,000	-
507	Facilities	3,149,446	3,084,699	3,016,935	3,010,894	(6,041)
510	County Insurance	399,067	388,721	469,957	644,336	174,379
	Information Technology	1,764,570	1,950,886	1,933,594	1,926,517	(7,077)
	Total Internal Service Funds	12,614,283	13,185,692	11,521,781	11,186,456	(335,325)
	Totals Other Funds Revenue	62,415,206	61,596,221	64,619,079	70,902,219	6,283,140

*The 2014 increase in revenue for Fund 501 is due to insurance recoveries for the Area 7 Road Shop, which was destroyed by a fire in March of 2013. Insurance funds will be used for the replacement of equipment and costs related to the construction of the new building.

ſ

OTHER FUNDS EXPENDITURES

The following table shows expenditures by Fund.

EXPENDITURES

Fund #	Fund Description	2013	2014	2015 Estimated Year End	2016 Final Budget	2015 Est. Year End vs. 2016 Final
	Emergency Mgmt.	289,818	248,581	349,448	317,109	(32,339)
	Veterans Relief	150,031	152,047	187,928	190,083	2,155
	Social Service	3,016,848	2,643,025	2,584,023	2,499,655	(84,368)
	Law Library	73,758	69,273	67,079	67,404	325
	SWW Fair	937,252	1,065,670	1,069,263	963,063	(106,200)
	Communications	2,657,850	2,811,238	2,760,882	2,714,582	(46,300)
	Treasurer's O&M	97,536	110,113	114,548	117,785	3,237
	Drug Control	21,120	-	25,000	25,000	-
	CD-MH-TC (Mental Health Tax Fund)	627,695	1,036,900	1,381,773	1,599,498	217,725
	Self Insurance	-	-	-	-	-
	Roads	22,828,289	26,329,852	25,172,488	27,224,179	2,051,691
121	Community Development	2,036,121	1,546,415	1,601,921	1,703,019	101,098
	Flood Authority	193,135	383,514	196,776	310,775	113,999
	Forest Counties	46,285	3,529	-	-	_
125	Chehalis River Basin Sub Zone Dist.	9,063	38,710	35,000	35,000	-
126	Cowlitz River Basin Sub Zone	-	-	-	-	-
128	Paths & Trails	-	-	-	-	-
130	Distressed Counties	487,555	1,370,778	1,005,000	1,478,000	473,000
132	E-Reet Technology	11,178	-	-	23,633	23,633
137	Victim Witness	-	66,623	67,000	67,000	-
138	Dispute Resolution	49,536	49,336	39,431	39,431	-
140	Com Dev Block Grant	-	0	-	20,000	20,000
150	Grant Award	32,790	28,535	35,718	37,134	1,416
158	Election Reserve	48,923	11,013	10,647	2,000	(8,647)
159	Auditor's O&M	139,873	151,033	108,009	103,887	(4,122)
160	Criminal Drug Invt Trust	21,488	60,084	93,114	100,000	6,886
	Sheriff's Airplane	43,664	-	-	-	-
	Gambling & Fraud Enforcement	55,978	-	-	-	-
	Public Health	2,348,840	2,461,289	2,522,978	2,525,985	3,007
	SWWF Cumulative Reserve	-			-	-
	Tourism Promotion	353,117	302,476	315,518	281,000	(34,518)
199	Senior Services	411,234	579,015	634,985	639,257	4,272
	Total Special Revenue Funds	36,988,977	41,519,049	40,378,529	43,084,479	2,705,950
	1999 Debt Service	4,190	-	-	-	-
	Debt Service	525,998	519,750	518,053	-	(518,053)
	Bond Redemption	452,924	444,225	444,775	448,525	3,750
	Bond Redemption-CC Airport	316,206	316,206	316,707	316,707	-
	2011 Debt Service -Vader	-		22,029	-	(22,029)
	2012 Debt Service	715,701	711,452	712,450	712,550	100
215	2015 Debt Service	-	-	3,814,929	481,014	(3,333,915)
	Total Debt Service Funds	2,015,019	1,991,633	5,828,943	1,958,796	(3,870,147)

OTHER FUNDS EXPENDITURES CONTINUED

L.

				2015 Estimated	2016 Final	2015 Est. Year End vs. 2016
Fund #	Fund Description	2013	2014	Year End		Final
					Budget	
	Land Acquisition	82,546	481,381	282,733	247,200	(35,533)
	Vader Water System Improvements	35,823	12,678	35,485	350,000	314,515
310	Capital Facilities Plan	1,427,188	2,070,592	2,377,438	1,510,189	(867,249)
	Total Capital Funds	1,545,557	2,564,651	2,695,656	2,107,389	(588,267)
	Solid Waste	2,157,128	2,204,892	2,270,821	2,171,591	(99,230)
	Packwood Airport	40,823	68,295	173,027	3,458,074	3,285,047
	South County Airport	359,710	383,743	143,741	344,747	201,006
	Water/Sewer	96,426	32,871	1,690	72,087	70,397
415	Solid Waste Disp Dist. #1	5,303,475	5,397,970	5,419,487	5,538,357	118,870
420	Vader Water System Utility	-	270,665	295,872	290,246	(5,626)
*	Total Enterprise Funds	7,957,562	8,358,436	8,304,638	11,875,102	3,570,464
**501	ER&R	4,112,117	4,068,950	4,046,848	3,771,461	(275,387)
505-178	Risk Mgmt General Liability	421,802	929,160	1,059,481	940,975	(118,506)
505-179	Risk Mgmt ADA	-	-	-	-	-
505-181	Risk Mgmt Unemployment	79,003	135,990	75,000	135,000	60,000
505-182	Risk Mgmt LEOFF 1 PRB	120,248	276,841	300,000	350,000	50,000
505-184	Risk Mgmt Auto Phys Damage	188,726	8,917	-	-	-
506	Pits & Quarries	512,600	404,334	800,000	800,000	-
507	Facilities	3,058,971	3,185,933	3,091,793	2,999,016	(92,777)
510	County Insurance	478,051	465,516	484,330	580,546	96,216
	Information Technology	1,806,902	1,848,733	1,983,234	1,931,448	(51,786)
	Total Internal Service Funds	10,778,420	11,324,374	11,840,686	11,508,446	(332,240)
	Totals Other Funds Expenditures	59,285,535	65,758,143	69,048,452	70,534,212	1,485,760

*Expenditures in 2013 and 2014 and for some Enterprise and Internal Service Funds included adjustments for capital expenditures and depreciation.

**The 2014 increase in expenditures for Fund 501 is due to the cleanup at the Area 7 Road Shop, which was destroyed by a fire in March of 2013. This includes replacement of equipment and costs related to the construction of the new building.

STAFFING CHANGES

Fund/Dept.	General Fund Dept. Name	2011	2012	2013	2014	2015	2016	Change 2015 to 2016
001-101	*Commissioners/Budget	5.00	5.00	6.00	6.00	9.00	9.00	-
001-102	Auditor	13.00	14.00	14.00	14.00	14.00	14.00	-
001-103	Auditor - Elections	2.00	2.00	2.00	2.00	2.00	2.00	-
001-104	Assessor	18.54	18.02	18.42	17.90	17.90	18.00	0.10
001-106	Treasurer	8.00	8.00	8.00	8.00	8.00	8.00	-
001-106	Clerk	13.00	13.00	14.00	14.00	15.00	15.00	-
001-107	Superior Court	10.00	8.70	8.60	8.60	8.60	8.60	-
001-109	District Court	16.00	16.00	16.00	15.00	14.00	14.00	-
001-110	Pros Attorney	27.00	26.00	26.50	27.50	26.50	27.00	0.50
001-112	Self-Insurance	2.00	2.00	2.00	2.00	2.00	2.00	-
001-115	Civil Service	0.40	0.40	0.40	0.40	0.40	0.40	
001-120	Human Resources	2.00	2.00	2.00	2.00	2.00	2.00	-
001-121	Fiscal Services	10.00	10.00	11.00	11.00	9.00	9.00	-
	Central Services	1.00	1.00	1.00	1.00	1.00	1.00	
001-201	Sheriff	54.17	53.75	54.00	54.00	54.00	54.50	0.50
001-202		55.42	54.50	54.50	54.50	55.00	55.00	
001-203		29.28	29.28	29.33	30.10	30.10	30.18	0.08
	Weed Control	1.00	1.00	1.00	1.00	1.00	1.00	
	Animal Shelter	3.20	3.18	3.18	3.32	3.35	3.35	
	Coroner	2.00	1.50	1.50	1.50	2.00	2.00	
	WSU Extension	1.10	1.00	1.28	1.48	1.60	1.60	
					275.30	276.46	277.63	1.18
001701	Total General Fund	274.11	270.43	274.71	275.50	210.40	277.00	
		274.11	270.43	2013	2014	2015	2016	
und/Dept.	Total General Fund Fund Description Emergency Management	· · ·		·	·			Change 2015 to 2016
und/Dept. 101	Fund Description	2011	2012	2013	2014	2015	2016	Change 2015 to 2016 (0.50
und/Dept. 101 103	Fund Description Emergency Management	2011	2012	2013	2014	2015	2016 2.00	Change 2015 to 2016 (0.50 0.65
und/Dept. 101 103 104	Fund Description Emergency Management **Veterans Relief	2011 3.00	2012 2.50	2013 2.50	2014 2.50 -	2015 2.50	2016 2.00 0.65	Change 2015 to 2016 (0.50 0.65
Fund/Dept. 101 103 104 106	Fund Description Emergency Management **Veterans Relief Social Services	2011 3.00 - 6.20	2012 2.50 - 5.35 2.75	2013 2.50 - 5.75 2.75	2014 2.50 - 5.61	2015 2.50 - 5.68 3.50	2016 2.00 0.65 4.83 3.50	Change 2015 to 2016 (0.50) 0.65
und/Dept. 101 103 104 106 107	Fund Description Emergency Management **Veterans Relief Social Services SWW Fair Communications	2011 3.00 - 6.20 3.75	2012 2.50 - 5.35 2.75 26.00	2013 2.50 - 5.75	2014 2.50 - 5.61 2.75	2015 2.50 - 5.68 3.50 26.00	2016 2.00 0.65 4.83	Change 2015 to 2016 (0.50) 0.65
und/Dept. 101 103 104 106 107 108	Fund Description Emergency Management **Veterans Relief Social Services SWW Fair	2011 3.00 - 6.20 3.75 25.00	2012 2.50 5.35 2.75 26.00 1.00	2013 2.50 - 5.75 2.75 26.00 1.00	2014 2.50 - 5.61 2.75 26.00 1.00	2015 2.50 - 5.68 3.50 26.00 1.00	2016 2.00 0.65 4.83 3.50 26.00 1.00	Change 2015 to 2016 (0.50 0.65 (0.85
und/Dept. 101 103 104 106 107 108 110	Fund Description Emergency Management **Veterans Relief Social Services SWW Fair Communications Treasurer's O&M CD-MH-TC	2011 3.00 6.20 3.75 25.00 1.00	2012 2.50 - 5.35 2.75 26.00 1.00 3.25	2013 2.50 - 5.75 2.75 26.00 1.00 4.55	2014 2.50 - 5.61 2.75 26.00 1.00 4.55	2015 2.50 - 5.68 3.50 26.00 1.00 4.55	2016 2.00 0.65 4.83 3.50 26.00 1.00 5.05	Change 2015 to 2016 (0.50 0.65 (0.85
und/Dept. 101 103 104 106 107 108 110 117	Fund Description Emergency Management **Veterans Relief Social Services SWW Fair Communications Treasurer's O&M CD-MH-TC Roads	2011 3.00 6.20 3.75 25.00 1.00 - 117.80	2012 2.50 5.35 2.75 26.00 1.00 3.25 116.90	2013 2.50 - 5.75 2.75 26.00 1.00 4.55 116.80	2014 2.50 5.61 2.75 26.00 1.00 4.55 117.80	2015 2.50 5.68 3.50 26.00 1.00 4.55 118.40	2016 2.00 0.65 4.83 3.50 26.00 1.00 5.05 119.48	Change 2015 to 2016 (0.50 0.65 (0.85
und/Dept. 101 103 104 106 107 108 110 117 121	Fund Description Emergency Management **Veterans Relief Social Services SWW Fair Communications Treasurer's O&M CD-MH-TC Roads Community Development	2011 3.00 6.20 3.75 25.00 1.00 - 117.80 14.50	2012 2.50 5.35 2.75 26.00 1.00 3.25 116.90 14.50	2013 2.50 - 5.75 2.75 26.00 1.00 4.55 116.80 14.00	2014 2.50 5.61 2.75 26.00 1.00 4.55 117.80 14.00	2015 2.50 5.68 3.50 26.00 1.00 4.55 118.40 15.00	2016 2.00 0.65 4.83 3.50 26.00 1.00 5.05 119.48 15.00	Change 2015 to 2016 (0.50 0.65 (0.85
und/Dept. 101 103 104 106 107 108 110 117 121 159	Fund Description Emergency Management **Veterans Relief Social Services SWW Fair Communications Treasurer's O&M CD-MH-TC Roads Community Development Auditors O&M	2011 3.00 6.20 3.75 25.00 1.00 - 117.80	2012 2.50 5.35 2.75 26.00 1.00 3.25 116.90	2013 2.50 - 5.75 2.75 26.00 1.00 4.55 116.80	2014 2.50 5.61 2.75 26.00 1.00 4.55 117.80	2015 2.50 5.68 3.50 26.00 1.00 4.55 118.40	2016 2.00 0.65 4.83 3.50 26.00 1.00 5.05 119.48	Change 2015 to 2016 (0.50 0.65 (0.85
und/Dept. 101 103 104 106 107 108 110 117 121 159 165	Fund Description Emergency Management **Veterans Relief Social Services SWW Fair Communications Treasurer's O&M CD-MH-TC Roads Community Development Auditors O&M	2011 3.00 6.20 3.75 25.00 1.00 117.80 14.50 0.60	2012 2.50 - 5.35 2.75 26.00 1.00 3.25 116.90 14.50 0.60	2013 2.50 - 5.75 2.75 26.00 1.00 4.55 116.80 14.00	2014 2.50 5.61 2.75 26.00 1.00 4.55 117.80 14.00	2015 2.50 5.68 3.50 26.00 1.00 4.55 118.40 15.00	2016 2.00 0.65 4.83 3.50 26.00 1.00 5.05 119.48 15.00	Change 2015 to 2016 (0.50 0.65 (0.85 0.50 1.08
und/Dept. 101 103 104 106 107 108 110 117 121 159 165 190	Fund Description Emergency Management **Veterans Relief Social Services SWW Fair Communications Treasurer's O&M CD-MH-TC Roads Community Development Auditors O&M ***Gambling and Fraud Enforcement	2011 3.00 - 6.20 3.75 25.00 1.00 - 117.80 14.50 0.60 1.58	2012 2.50 5.35 2.75 26.00 1.00 3.25 116.90 14.50 0.60 1.50	2013 2.50 5.75 2.75 26.00 1.00 4.55 116.80 14.00 0.60 -	2014 2.50 - 5.61 2.75 26.00 1.00 4.55 117.80 14.00 0.60 -	2015 2.50 5.68 3.50 26.00 1.00 4.55 118.40 15.00 0.60 -	2016 2.00 0.65 4.83 3.50 26.00 1.00 5.05 119.48 15.00 0.60 -	Change 2015 to 2016 (0.50 0.65 (0.85 0.50 1.08
und/Dept. 101 103 104 106 107 108 110 117 121 159 165 190 199	Fund Description Emergency Management **Veterans Relief Social Services SWW Fair Communications Treasurer's O&M CD-MH-TC Roads Community Development Auditors O&M ***Gambling and Fraud Enforcement Public Health	2011 3.00 - 6.20 3.75 25.00 1.00 - 117.80 14.50 0.60 1.58	2012 2.50 5.35 2.75 26.00 1.00 3.25 116.90 14.50 0.60 1.50	2013 2.50 5.75 2.75 26.00 1.00 4.55 116.80 14.00 0.60 - 22.73	2014 2.50 - 5.61 2.75 26.00 1.00 4.55 117.80 14.00 0.60 - 22.64	2015 2.50 5.68 3.50 26.00 1.00 4.55 118.40 15.00 0.60 - 21.90	2016 2.00 0.65 4.83 3.50 26.00 1.00 5.05 119.48 15.00 0.60 - 22.53	Change 2015 to 2016 (0.50 0.65 (0.85 0.50 1.08
und/Dept. 101 103 104 106 107 108 110 117 121 159 165 190 199 401	Fund Description Emergency Management **Veterans Relief Social Services SWW Fair Communications Treasurer's O&M CD-MH-TC Roads Community Development Auditors O&M ***Gambling and Fraud Enforcement Public Health Senior Services	2011 3.00 6.20 3.75 25.00 1.00 1.00 117.80 14.50 0.60 1.58 20.82 -	2012 2.50 - 5.35 2.75 26.00 1.00 3.25 116.90 14.50 0.60 1.50 21.73 -	2013 2.50 - 5.75 2.75 26.00 1.00 4.55 116.80 14.00 0.60 - 22.73 3.96	2014 2.50 - 5.61 2.75 26.00 1.00 4.55 117.80 14.00 0.60 - 22.64 5.62	2015 2.50 - 5.68 3.50 26.00 1.00 4.55 118.40 15.00 0.60 - 21.90 5.71	2016 2.00 0.65 4.83 3.50 26.00 1.00 5.05 119.48 15.00 0.60 - 22.53 5.73	Change 2015 to 2016 (0.50 0.65 (0.85 0.50 1.08
und/Dept. 101 103 104 106 107 108 110 117 121 159 165 190 199 401 407	Fund Description Emergency Management **Veterans Relief Social Services SWW Fair Communications Treasurer's O&M CD-MH-TC Roads Community Development Auditors O&M ***Gambling and Fraud Enforcement Public Health Senior Services Solid Waste Utility	2011 3.00 6.20 3.75 25.00 1.00 1.00 117.80 14.50 0.60 1.58 20.82 - 16.35	2012 2.50 5.35 2.75 26.00 1.00 3.25 116.90 14.50 0.60 1.50 21.73 - 16.35	2013 2.50 5.75 2.75 26.00 1.00 4.55 116.80 14.00 0.60 - 22.73 3.96 16.35	2014 2.50 5.61 2.75 26.00 1.00 4.55 117.80 14.00 0.60 - 22.64 5.62 16.35	2015 2.50 5.68 3.50 26.00 1.00 4.55 118.40 15.00 0.60 - 21.90 5.71 16.35	2016 2.00 0.65 4.83 3.50 26.00 1.00 5.05 119.48 15.00 0.60 - 22.53 5.73 16.35	Change 2015 to 2016 (0.50 0.65 (0.85 0.50 1.08
und/Dept. 101 103 104 106 107 108 110 117 121 159 165 190 199 401 407 410	Fund Description Emergency Management **Veterans Relief Social Services SWW Fair Communications Treasurer's O&M CD-MH-TC Roads Community Development Auditors O&M ***Gambling and Fraud Enforcement Public Health Senior Services Solid Waste Utility South County Airport	2011 3.00 6.20 3.75 25.00 1.00 117.80 14.50 0.60 1.58 20.82 - 16.35 0.75	2012 2.50 5.35 2.75 26.00 1.00 3.25 116.90 14.50 0.60 1.50 21.73 - 16.35 0.75	2013 2.50 - 5.75 2.75 26.00 1.00 4.55 116.80 14.00 0.60 - 22.73 3.96 16.35 0.75	2014 2.50 5.61 2.75 26.00 1.00 4.55 117.80 14.00 0.60 - 22.64 5.62 16.35 0.75	2015 2.50 5.68 3.50 26.00 1.00 4.55 118.40 15.00 0.60 - 21.90 5.71 16.35 0.75	2016 2.00 0.65 4.83 3.50 26.00 1.00 5.05 119.48 15.00 0.60 - 22.53 5.73 16.35 0.75	Change 2015 to 2016 (0.50 0.65 (0.85 0.50 1.08
und/Dept. 101 103 104 106 107 108 110 117 121 159 165 190 199 401 407 410 420	Fund Description Emergency Management **Veterans Relief Social Services SWW Fair Communications Treasurer's O&M CD-MH-TC Roads Community Development Auditors O&M ***Gambling and Fraud Enforcement Public Health Senior Services Solid Waste Utility South County Airport Water & Sewer Vader Water Utility	2011 3.00 - 6.20 3.75 25.00 1.00 - 117.80 14.50 0.60 1.58 20.82 - 16.35 0.75 0.80 -	2012 2.50 - 5.35 2.75 26.00 1.00 3.25 116.90 14.50 0.60 1.50 21.73 - 16.35 0.75 2.05	2013 2.50 - 5.75 2.75 26.00 1.00 4.55 116.80 14.00 0.60 - 22.73 3.96 16.35 0.75 2.15	2014 2.50 - 5.61 2.75 26.00 1.00 4.55 117.80 14.00 0.60 - 22.64 5.62 16.35 0.75 2.15	2015 2.50 5.68 3.50 26.00 1.00 4.55 118.40 15.00 0.60 0.60 21.90 5.71 16.35 0.75 1.00 1.55	2016 2.00 0.65 4.83 3.50 26.00 1.00 5.05 119.48 15.00 0.60 - 22.53 5.73 16.35 0.75 1.00 1.00	Change 2015 to 2016 (0.50 0.65 (0.85 0.50 1.08
und/Dept. 101 103 104 106 107 108 110 117 121 159 165 190 199 401 407 410 420 501	Fund Description Emergency Management **Veterans Relief Social Services SWW Fair Communications Treasurer's O&M CD-MH-TC Roads Community Development Auditors O&M ***Gambling and Fraud Enforcement Public Health Senior Services Solid Waste Utility South County Airport Water & Sewer	2011 3.00 6.20 3.75 25.00 1.00 1.00 1.00 1.00 1.00 0.60 1.58 20.82 - 16.35 0.75 0.80 12.10	2012 2.50 5.35 2.75 26.00 1.00 3.25 116.90 14.50 0.60 1.50 21.73 - 16.35 0.75 2.05 - 11.35	2013 2.50 5.75 2.75 26.00 1.00 4.55 116.80 14.00 0.60 - 22.73 3.96 16.35 0.75 2.15 - 11.35	2014 2.50 5.61 2.75 26.00 1.00 4.55 117.80 14.00 0.60 0.60 - 22.64 5.62 16.35 0.75 2.15 - 11.35	2015 2.50 5.68 3.50 26.00 1.00 4.55 118.40 15.00 0.60 0.60 - 21.90 5.71 16.35 0.75 1.00 1.55 11.35	2016 2.00 0.65 4.83 3.50 26.00 1.00 5.05 119.48 15.00 0.60 - 22.53 5.73 16.35 0.75 1.00 1.47 11.35	Change 2015 to 2016 (0.50) 0.65 (0.85) 0.50 1.08 0.50 1.08 0.63 0.02
und/Dept. 101 103 104 106 107 108 110 117 121 159 165 190 199 401 407 410 420 501 507	Fund Description Emergency Management **Veterans Relief Social Services SWW Fair Communications Treasurer's O&M CD-MH-TC Roads Community Development Auditors O&M ***Gambling and Fraud Enforcement Public Health Senior Services Solid Waste Utility South County Airport Water & Sewer Vader Water Utility Equipment Rental Facilities	2011 3.00 - 6.20 3.75 25.00 1.00 - 117.80 14.50 0.60 1.58 20.82 - 16.35 0.75 0.80 - 12.10 16.00	2012 2.50 5.35 2.75 26.00 1.00 3.25 116.90 14.50 0.60 1.50 21.73 - 16.35 0.75 2.05 - 11.35 11.35	2013 2.50 - 5.75 2.75 26.00 1.00 4.55 116.80 14.00 0.60 - 22.73 3.96 16.35 0.75 2.15 - 11.35 17.00	2014 2.50 5.61 2.75 26.00 1.00 4.55 117.80 14.00 0.60 0.60 - 22.64 5.62 16.35 0.75 2.15 11.35 18.00	2015 2.50 5.68 3.50 26.00 1.00 4.55 118.40 15.00 0.60 0.60 - 21.90 5.71 16.35 0.75 1.00 1.55 11.35 18.00	2016 2.00 0.65 4.83 3.50 26.00 1.00 5.05 119.48 15.00 0.60 - 22.53 5.73 16.35 0.75 1.00 1.47 11.35 19.00	Change 2015 to 2016 (0.50) 0.65 (0.85)
und/Dept. 101 103 104 106 107 108 110 117 121 159 165 190 199 401 407 410 420 501 507	Fund Description Emergency Management **Veterans Relief Social Services SWW Fair Communications Treasurer's O&M CD-MH-TC Roads Community Development Auditors O&M ***Gambling and Fraud Enforcement Public Health Senior Services Solid Waste Utility South County Airport Water & Sewer Vader Water Utility Equipment Rental	2011 3.00 6.20 3.75 25.00 1.00 1.00 1.00 1.00 1.00 0.60 1.58 20.82 - 16.35 0.75 0.80 12.10	2012 2.50 5.35 2.75 26.00 1.00 3.25 116.90 14.50 0.60 1.50 21.73 - 16.35 0.75 2.05 - 11.35	2013 2.50 5.75 2.75 26.00 1.00 4.55 116.80 14.00 0.60 - 22.73 3.96 16.35 0.75 2.15 - 11.35	2014 2.50 5.61 2.75 26.00 1.00 4.55 117.80 14.00 0.60 0.60 - 22.64 5.62 16.35 0.75 2.15 - 11.35	2015 2.50 5.68 3.50 26.00 1.00 4.55 118.40 15.00 0.60 0.60 - 21.90 5.71 16.35 0.75 1.00 1.55 11.35	2016 2.00 0.65 4.83 3.50 26.00 1.00 5.05 119.48 15.00 0.60 - 22.53 5.73 16.35 0.75 1.00 1.47 11.35	Change 2015

Total does not include part time or casual employees

*Increase of 3 employees in 2015 is due to budget department staff moving under the BOCC

**Created a part time position for the Veterans Relief Fund in 2016, previously a contract employee

***The Gambling Enforcement Fund is no longer in use

BUDGET CALENDAR FOR AMENDING THE 2015 AND SETTING THE 2016 BUDGET

Dates	Day	Action
March 30	Monday	1st 2015 Budget Amendment Hearing (Board Hearing Room, 10:00 am, located on the 2 nd floor of the Historic Courthouse)
June 5	Friday	Internal Service Rates submitted to Budget Dept.
June 17	Wednesday	Discuss budget request memo & Budget Instructions at Executive Steering Committee (ESC) meeting
June 29	Monday	2 nd 2015 Budget Amendment Hearing (Board Hearing Room, 10:00 am, located on the 2nd floor of the Historic Courthouse)
July 13	Monday	Budget request memo and Budget Worksheets distributed to Offices/Depts.
July		Budget Training Classes for preparers - as requested
August 10	Monday	Offices/Depts. submit 2016 Preliminary Budgets to Budget Dept.
August 10	Monday	Recommended Six Year Transportation Improvement Plan (TIP) due to the BOCC
September 1	Tuesday	Budget Dept. submits Preliminary Budgets to BOCC and Auditor
September 28	Monday	3 rd 2015 Budget Amendment Hearing (Board Hearing Room, 10:00 am, located on the 2nd floor of the Historic Courthouse)
September 23	Wednesday	2016 Preliminary Budget distributed to libraries, colleges, and Offices/Depts.
Sep-Oct		Budget meetings between Offices/Depts. and BOCC
October 5	Monday	First Hearing, 2016 Preliminary Budget (Board Hearing Room, 10:00 am, 2 nd floor of Historic Courthouse)
November 16	Monday	Adoption of the STIP
November 16	Monday	Public Presentation for the 2016 Preliminary Budget (Board Hearing Room, 5:30 pm, 2 nd floor of Historic Courthouse)
December 7	Monday	Second Hearing and Adoption of the 2016 Final Budget (Board Hearing Room, 10:00 am, 2 nd floor of Historic Courthouse)
December 21	Monday	2015 Year-end Budget Amendment Hearing (Board Hearing Room, 10:00 am, located on the 2nd floor of the Historic Courthouse)

Terms: Preliminary Budget	The budget developed by offices and departments and submitted to the Budget Dept., noticed, published, and presented for final adoption
Final Budget	The budget as adopted at public hearing and set for the following calendar year
ESC	Executive Steering Committee
STIP	Six-Year Transportation Improvement Program

Budget Amendments may be added during the year when the BOCC feels they are necessary.

For questions regarding this calendar please contact the Lewis County Budget Dept. Steve Walton at 740-1209, email: <u>steve.walton@lewiscountywa.gov</u> Becky Sisson at 740-1198 email: <u>becky.sisson@lewiscountywa.gov</u> Cheryl Millman at 740-1370, email: <u>cheryl.millman@lewiscountywa.gov</u>