LEWIS COUNTY SOLID WASTE DISPOSAL DISTRICT #1-AGENDA

Special Meeting

Meeting Date: Tuesday, April 25, 2023 Meeting Time: 11:00 am Location: Hearing Room, Lewis County Courthouse, Chehalis, WA.

- I. Call to Order
- II. Verification of a Quorum
- III. Approval of Minutes March 27, 2023 Regular Meeting
- IV. Public Comment on any final-action items listed on this agenda
- V. Public Hearing None
- VI. Board Measures and Proposals None
- VII. Transfer Station Operations
 - a. Community Litter Program Report
 - b. Transfer Station Tonnages
- VIII. Financial Reports
 - a. Monthly Reports
- IX. Legislative Update None
- X. Approve Transfer from the Disposal District #1 Fund 415 in the amount of \$458,693

| Payment to Solid Waste Fund 401 for operational expenses | \$ 285,259 |
|---|---------------|
| Payment to Solid Waste Fund 401 for East Lewis County Transfer Station rent | \$ 1,859 |
| Payment to Current Expense for Central Transfer Station rent | \$ 51,000 |
| Payment to Cowlitz Landfill and Dietrich Trucking for hauling and disposal | \$ 70,130 |
| Payment to City of Centralia for host fee | \$ 16,750 |
| Payment to Department of Revenue for taxes | \$ 27,403 |
| Payment to Merchant Services for credit card fees | \$ 6,038 |
| Payment to CT Publishing for rental lease ads | \$ 254 |
| March 2023 Total Expenses | \$ 458,693 |

- XI. Staff Discussion
 - a. Curbside Recycling Lid-Lift Audit and Cart Tagging and Multifamily Recycling Pilot Program
- XII. Announcements None
- XIII. Adjournment

LEWIS COUNTY SOLID WASTE DISPOSAL DISTRICT #1 SPECIAL MEETING

Tuesday, April 25, 2023 at 11:00 am

Lewis County is providing a virtual meeting option.

Please see below:

ONLINE: Attend the meeting via Zoom Meeting at https://zoom.us/j/93204847215.

The passcode is 161490.

BY PHONE: To attend by phone, call 888-475-4499.

The meeting ID is 93204847215 and the passcode is 161490.

LEWIS COUNTY SOLID WASTE DISPOSAL DISTRICT #1 - MINUTES

Regular Meeting

Meeting Date: Monday, March 27, 2023 Meeting Time 1:30 pm Location: Hearing Room, Lewis County Courthouse, Chehalis, WA

Disposal District Commissioner Scott J. Brummer called the meeting to order at 1:30 pm, Monday, March 27, 2023.
 Those in attendance:

Scott J. Brummer Lewis County Commissioner
Lindsey R. Pollock, DVM Lewis County Commissioner

Tina Hemphill

Lewis County Public Works Deputy Director

Nic Scott

Lewis County Public Information Specialist

Terry Harris

Solid Waste Advisory Committee Chairman

Rocky Lyon

Lewis County Solid Waste Manager

Kristen Buckman Lewis County Solid Waste Office Manager

- II. Quorum verified.
- III. Approve the minutes of the February 27, 2023 regular meeting.Motion by Lindsey R. Pollock, DVM, and seconded by Scott J. Brummer. Motion carried.
- IV. Public Comment on any final-action items listed on this agenda None.
- V. Public Hearing None.
- VI. Board Measures and Proposals.
 - a. Resolution #002-23 Ratify Chair's signature on renewal of rental agreement for Central Transfer Station in Centralia.
 - b. Resolution #003-23 Ratify Chair's signature on renewal of rental agreement for East Lewis County Transfer Station in Morton.

Motion to approve the resolutions by Lindsey R. Pollock, DVM, and seconded by Scott J. Brummer. Motion carried.

- VII. Transfer Station Operations Presented by Rocky Lyon, Solid Waste Manager.
 - a. Community Litter Program Report February.
 - Litter program coordinator cleaned up 11 illegal dumpsites removing 4,140 pounds of garbage, 35 tires, 5 TV's, 3 appliances and 1 refrigerator.
 - Volunteers in Centralia and throughout Lewis County spent 72 hours removing 98 bags of litter.
 - b. Transfer Station Tonnage February.
 - Combined monthly tonnage was 6,368.
 - Year to Date tonnage was 13,693.
 - c. Recycling update None.
- VIII. Financial Reports Presented by Rocky Lyon, Solid Waste Manager.
 - a. Monthly reports February.
 - Fund 415 revenue per the Munis report was \$766,752 and showed a net operating loss of (\$250,126). The ending fund balance was \$4,373,575.
 - Total Fund 401 expenses \$239,675.
- IX. Legislative Update.
 - a. Rocky stated the Washington Recycling and Packaging (WRAP) Act/Bottle Bill has died. The Legislature is working on the Battery Bill and Electronics Bill. They are also working on how to recycle wind turbines.

- X. Miscellaneous Reports None.
- XI. Approval of Transfers from Solid Waste Disposal District #1 to Lewis County Solid Waste Utility.

 Motion by Lindsey R. Pollock, DVM, and seconded by Scott J. Brummer to approve payments and transfers in the amount of \$1,016,878 for the month of February. Motion carried.
- XII. Staff Discussion Presented by Rocky Lyon, Solid Waste Manager.
 - a. Host Fee Agreement with City of Centralia.
 - The Host Fee Agreement with City of Centralia will expire on 12/31/2023. The agreement needs to be renewed every five years. There will be more discussion in the future.
 - b. Solid Waste Long Haul Trailers.
 - Solid Waste has acquired 21 used trailers from King County. We are hoping to utilize them soon.
- XIII. Announcements.
 - a. There are two recycling events coming up on April 8 in Winlock and April 22 in Packwood.
- XIV. Adjournment With no further business, motion by Lindsey R. Pollock, DVM, and second by Scott J. Brummer to adjourn the meeting at 1:54 pm.

Respectfully submitted,

Karen Hirte Solid Waste Utility, Office Assistant

Solid Waste Utility #1 Community Litter Cleanup Program Summary For the Month of March

| Lewis County Inmate Litter Crew (Program on hold due to unavailable eligible inmates) | | |
|---|----------|----------|
| Crew Hours | | - |
| Road Miles | | - |
| Weight (Pounds) | | - |
| Other Item Fees (TV, Tires & Appliances) | \$ | - |
| Total Disposal Fees | \$ | - |
| Illegal Dumpsites | | |
| Hours | | 47.00 |
| Dumpsites Cleaned | | 12.00 |
| Weight (Pounds) | | 3,660.00 |
| Other Item Fees (TV, Tires & Appliances) | \$ | 125.00 |
| Total Disposal Fees | \$ | 330.49 |
| Lewis County Contracted Litter Crew: Roadside | | |
| Crew Hours | | = |
| Road Miles | | - |
| Weight (Pounds) | | = |
| Other Item Fees (TV, Tires & Appliances) | \$ \$ | - |
| Total Disposal Fees | \$ | - |
| Lewis County Contracted Litter Crew: Interchanges & Intersections | | |
| Crew Hours | | - |
| Weight (Pounds) | | - |
| Other Item Fees (TV, Tires & Appliances) | \$ \$ | - |
| Total Disposal Fees | \$ | - |
| Volunteer Litter Clean-up | | |
| Hours | | 184.00 |
| Weight (Pounds) | | - |
| Bags Collected | | 240.00 |
| Other Item Fees (TV, Tires & Appliances) | \$ | - |
| Total Disposal Fees | \$ | - |

Totals may not foot due to rounding.

COMMUNITY LITTER CLEANUP PROGRAM 2023

| | January | February | March | April | May | June | July | August | September | October | November | December | YTD Totals |
|----------------------------------|-------------------|----------------|----------|-------|------|------|------|--------|-----------|---------|----------|----------|-------------|
| Lewis County Inmate Litter Co | ew | • | | • | • | • | | | | • | | | |
| Supervisor Hours Litter | - | - | - | - | - | - | - | - | - | - | - | - | - |
| Supervisor Hours Illegal dumping | - | - | - | - | - | - | - | - | - | - | - | - | - |
| Road Miles | - | - | - | - | - | - | - | - | - | - | - | - | - |
| Crew Hours | - | - | - | - | - | - | - | - | - | - | - | - | - |
| Road side disposal weight | - | - | - | - | - | - | - | - | - | - | - | - | - |
| Disposal Fees | \$ - | \$ - | \$ - | \$ - | \$ - | \$ - | \$ - | \$ - | \$ - | \$ - | \$ - | \$ - | \$ - |
| Illegal Dumpsites | | | | | | | | | | | | | |
| Hours | 50.00 | 45.50 | 47.00 | - | _ | - | _ | - | _ | - | _ | _ | 142.50 |
| Dumpsites Cleaned | 11.00 | 11.00 | 12.00 | _ | _ | _ | - | _ | _ | - | _ | - | 34.00 |
| Pounds | 5,220.00 | 4,140.00 | 3,660.00 | _ | _ | _ | - | _ | _ | - | _ | - | 13,020.00 |
| Disposal Fees | \$ 476.24 | | , | \$ - | \$ - | \$ - | \$ - | \$ - | \$ - | \$ - | \$ - | \$ - | \$ 1,404.70 |
| | | | | | | • • | • | | | | | | |
| Lewis County Contracted Litte | er Crew: Roadside | e | | | | | | | | | | | |
| Team Hours | - | - | - | - | - | - | - | - | - | - | - | - | - |
| Road Miles | - | - | - | - | - | - | - | - | - | - | - | - | - |
| Pounds of Litter Picked Up | - | - | - | - | - | - | - | - | - | - | - | - | - |
| Disposal Fees | \$ - | \$ - | \$ - | \$ - | \$ - | \$ - | \$ - | \$ - | \$ - | \$ - | \$ - | \$ - | \$ - |
| Roads Clean | ed: | | | | | | | | | | | | |
| Lewis County Contracted Litte | er Crew: Intercha | nges & Interse | ections | | | | | | | | | | |
| Team Hours | - | - | - | - | - | - | - | - | - | - | - | - | - |
| Pounds of Litter Picked Up | - | - | - | - | - | - | - | - | - | - | - | - | - |
| Other Items Picked Up | - | - | - | - | - | - | - | - | - | - | - | - | - |
| Disposal Fees | \$ - | \$ - | \$ - | \$ - | \$ - | \$ - | \$ - | \$ - | \$ - | \$ - | \$ - | \$ - | \$ - |
| Interchanges clean | ed: | • | • | • | • | • | • | • | • | • | • | • | |
| Volunteer Litter Clean-up Wo | rk | | | | | | | | | | | | |
| Hours | 158.00 | 72.00 | 184.00 | - | - | - | - | - | _ | - | _ | - | 414.00 |
| Pounds of Litter Picked Up | 600.00 | - | - | _ | _ | _ | - | - | _ | _ | _ | _ | 600.00 |
| Bags Collected | 40.00 | 98.00 | 240.00 | _ | _ | _ | - | - | _ | _ | _ | _ | 378.00 |
| Disposal Fees | \$ - | \$ - | \$ - | \$ - | \$ - | \$ - | ¢ _ | ė . | \$ - | ė . | ė . | \$ - | \$ - |

Centralia Volunteers: 34 groups (47 individuals), 184 hours, 202 bags

Chehalis Volunteers: 38 bags of garbage picked up

Lewis County Volunteers: None reported for March

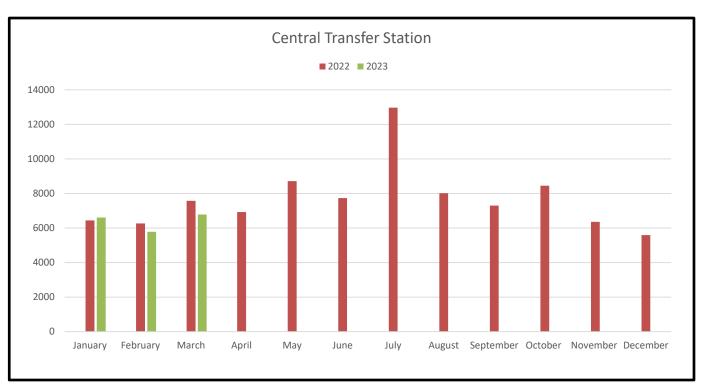
Lewis County Drug Court: Litter Clean-up Events:

Totals may not foot due to rounding.


| Illegal Dumpsites cleaned | | | | | | |
|---------------------------|--------|------------|----|----------|------------|--|
| Road & Mile Post | Pounds | Other | Ot | her Fees | # of Sites | |
| North Fork Rd MP 4 | 220 | 0 | \$ | - | 1 | |
| Monroe Rd MP 1 | 340 | 0 | \$ | - | 1 | |
| Winlock-Vader Rd MP 3.5 | 400 | 14 Tires | \$ | 70.00 | 1 | |
| Blair Rd MP .5 | 280 | 0 | \$ | - | 1 | |
| Pfirter Rd MP .5 | 240 | 0 | \$ | - | 1 | |
| Graf Rd MP 1 | 200 | 1 Tire | \$ | 5.00 | 1 | |
| Monroe Rd MP 1.5 | 400 | 4 Tires | \$ | 20.00 | 1 | |
| Oyler Rd MP 1.5 | 220 | 1 Tire/Rim | \$ | 5.00 | 1 | |
| Halliday Rd MP 1.5 | 380 | 0 | \$ | - | 1 | |
| Park Rd MP 2 | 420 | 0 | \$ | - | 1 | |
| Teitzel Rd MP 2 | 280 | 5 Tires | \$ | 25.00 | 1 | |
| Oppelt Rd MP .5 | 280 | 0 | \$ | - | 1 | |
| | 3660 | | \$ | 125.00 | 12 | |

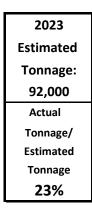
LEWIS COUNTY SOLID WASTE TONNAGE REPORT

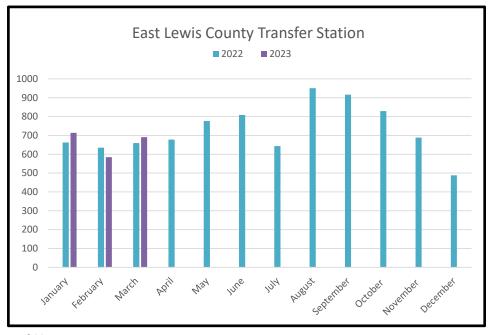
| Month | Central | Transfer | Station |
|-----------|---------|----------|------------|
| | 2022 | 2023 | Difference |
| January | 6,442 | 6,611 | 169 |
| February | 6,265 | 5,784 | (481) |
| March | 7,574 | 6,783 | (791) |
| April | 6,921 | - | - |
| May | 8,716 | - | - |
| June | 7,734 | - | - |
| July | 12,966 | - | - |
| August | 8,014 | - | - |
| September | 7,303 | - | - |
| October | 8,448 | - | - |
| November | 6,360 | - | - |
| December | 5,587 | - | - |
| Total | | | |
| Tonnage | 92,330 | 19,178 | |



| Month | East | Lewis Co | unty |
|-----------|-------|----------|------------|
| WOILLI | 2022 | 2023 | Difference |
| January | 663 | 714 | 51 |
| February | 635 | 584 | (51) |
| March | 659 | 691 | 32 |
| April | 678 | - | - |
| May | 776 | - | - |
| June | 808 | - | - |
| July | 643 | - | - |
| August | 950 | - | - |
| September | 916 | - | - |
| October | 829 | - | - |
| November | 688 | - | - |
| December | 488 | - | - |
| Total | | | |
| Tonnage | 8,732 | 1,989 | |







Page 7 of 11

Solid Waste Disposal District #1 Fund 415 Monthly Report March 2023

Beginning Fund 415 Balance \$ 4,373,575

| Rev | en | ue | : |
|-----|----|----|---|
|-----|----|----|---|

| Solid Waste Sales and Services | 636,689 | | 99.98% |
|---------------------------------|----------------------|---------|---------|
| Late Fees | 70 | | 0.01% |
| Accounts Receivable | - | | |
| Over / Short | (2) | | 0.00% |
| Recycling/Miscellaneous Revenue | 62 | | 0.01% |
| | Total Revenue | 636,819 | 100.00% |

Expenses:

| Business and Occupational Service Ta | x 14,136 | | 3.08% |
|--------------------------------------|-----------------------|----------------|---------|
| Refuse Tax | 13,267 | | 2.89% |
| Professional Services and Supplies | 254 | | 0.06% |
| Building / Facility Rent | 52,859 | | 11.52% |
| Hauling and Disposal | 70,130 | | 15.29% |
| Credit Card Fees | 6,038 | | 1.32% |
| Host Fee | 16,750 | | 3.65% |
| Monthly Payment to Fund 401 | 285,259 | | 62.19% |
| | Total Expenses | <u>458,693</u> | 100.00% |

Net Operating Gain 178,126

Ending Fund 415 Balance \$ 4,551,701

Landfill Closure Reserve \$287,993

Following page 9 shows detailed listing of monthly transfer.
Incurred expenses were calculated based on our reported out-bound tonnage.

SOLID WASTE DISPOSAL DISTRICT FUND 415 2023

25% OF YEAR ELAPSED

| | Janu | ary | February | N | Лarch | April | May | Jı | une | J | luly | August | Si | eptember | October | Novemb | er | December | Yearend | | YTD TOTALS | BUDGET | % YTD/Budget |
|----------------------------------|-------|-------|--------------|----|---------|-------|---------|----|-----|----|------|--------|------|----------|---------|--------|----|----------|---------|-----|--------------|-----------------|--------------|
| Revenue: | | • | , | | | · | • | | | | , | Ü | | | | | | | | | | | |
| Solid Waste Sales and Services | \$ 39 | 2,638 | \$ 760,825 | \$ | 636,689 | \$ - | \$ _ | \$ | _ | \$ | - | \$ - | - \$ | - | \$ - | \$ | - | \$ - | \$ | - 3 | \$ 1,790,151 | \$ 9,450,000 | 18.94% |
| Late Fees paid by Customers | | 230 | 240 | | 70 | - | _ | | - | | - | | - | - | _ | | - | - | | - | 540 | 1,500 | 36.00% |
| Accounts Receivable | | - | - | | - | - | - | | - | | - | - | - | - | - | | - | - | | - | - | - | |
| Petty Cash | | - | - | | - | - | - | | - | | - | - | - | - | - | | - | - | | - | - | - | , |
| Over/Short | | 26 | 23 | | (2) | - | - | | - | | - | - | - | - | - | | - | - | | - | 47 | - | 0.00% |
| Recycling/Misc. Revenue | | 943 | 5,664 | | 62 | - | - | | - | | - | - | - | - | _ | | - | - | | - | 6,669 | 90,000 | 7.41% |
| Total Revenue | \$ 39 | 3,837 | \$ 766,752 | \$ | 636,819 | \$ - | \$ - | \$ | - | \$ | - | \$ - | - \$ | - | \$ - | \$ | - | \$ - | \$ | - ! | \$ 1,797,407 | \$ 9,541,500 | 18.84% |
| | | | | | | | | | | | | | | | | | | | | | | | |
| Expenses: | | | | | | | | | | | | | | | | | | | | | | | |
| Credit Card Fees | \$ | 5,892 | \$ 5,279 | \$ | 6,038 | \$ - | \$ - | \$ | - | \$ | - | \$ - | - \$ | - | \$ - | \$ | - | \$ - | \$ | - 3 | \$ 17,209 | \$ 75,000 | 22.94% |
| Refuse Tax | 1 | 1,609 | 10,575 | | 13,267 | - | - | | - | | - | | - | - | _ | | - | - | | - | 35,452 | - | |
| Business and Occupation Tax | 1 | 3,408 | 11,694 | | 14,136 | - | - | | - | | - | - | - | - | - | | - | - | | - | 39,238 | 166,976 | 23.50% |
| Repairs and Maintenance | | - | - | | - | - | - | | - | | - | - | - | - | - | | - | - | | - | - | 25,000 | 0.00% |
| Professional Services | | - | - | | 254 | - | - | | - | | - | - | - | - | - | | - | - | | - | 254 | 6,000 | 4.23% |
| *Building/Facility Rent | | - | 105,718 | | 52,859 | - | - | | - | | - | - | - | - | - | | - | - | | - | 158,577 | 634,308 | 25.00% |
| Hauling and Disposal | | 8,174 | | | 70,130 | - | - | | - | | - | - | - | - | - | | - | - | | - | 769,209 | 5,027,248 | 15.30% |
| Host Fee | | 6,750 | | | 16,750 | - | - | | - | | - | - | - | - | - | | - | - | | - | 50,250 | 201,000 | 25.00% |
| Utility Fund Contracted Services | 22 | 5,907 | 235,957 | | 285,259 | - | - | | - | | - | - | - | - | - | | - | - | | - | 747,123 | 3,335,082 | 22.40% |
| Total Expenses | \$ 34 | 1,740 | \$ 1,016,878 | \$ | 458,693 | \$ - | \$ - | \$ | - | \$ | - | \$ - | - \$ | - | \$ - | \$ | - | \$ - | \$ | - : | \$ 1,817,311 | \$ 9,470,614 | 19.19% |
| | | | | | | • | | | | | | | | | • | | | • | | | | | |
| Net Operating Gain/(Loss) | \$ 5 | 2,097 | \$ (250,126) | \$ | 178,126 | \$ - | \$ - | \$ | - | \$ | - | \$ - | - \$ | - | \$ - | \$ | - | \$ - | \$ | - : | \$ (19,902) | | |

This sheet is intended to compare the Solid Waste Disposal District YTD totals to the Solid Waste Disposal District budget. Fund 415 balance can be found on the Solid Waste Disposal District report.

^{*}Breakdown of building/facility rent: Central Transfer Station (CTS) monthly rent is \$51,000 and the East Lewis County Transfer Station (ELCTS) monthly rent is \$1,859. CTS monthly rent payment increased from \$38,700 to \$51,000 in January 2010. \$38,700 goes toward a bond payment and \$12,300 is reserved in Solid Waste Fund 401 for capital improvements. Per BOCC Resolution #19-292, when the bond is fully paid in December 2024, the entire \$51,000 payment will be accounted for in the Solid Waste capital improvement reserve.

Solid Waste Utility Fund 401 Monthly Report March 2023

| Revenue | <u>:</u> : |
|---------|------------|
| | |

| | Total Revenue | 287,118 | 100.00% |
|----------------------------------|----------------------|---------|---------|
| Payment From Disposal District | 285,259 | | 99.35% |
| Rent From Disposal District | 1,859 | | 0.65% |
| Insurance Recovery | - | | 0.00% |
| Misc Revenue | - | | 0.00% |
| Reimbursement for Litter Program | - | | 0.00% |
| Grants | - | | 0.00% |

Expenses:

| Admin and Transfer Station Programs | | | |
|-------------------------------------|----------------|---------|---------|
| Salaries and Fringe Benefits | 118,291 | | 41.20% |
| Supplies / Small Tools / Equipment | 7,691 | | 2.68% |
| Fuel Consumed | 2,557 | | 0.89% |
| Professional Services | 72,721 | | 25.33% |
| Utilities | 2,943 | | 1.03% |
| Miscellaneous | 5,491 | | 1.91% |
| Equipment Rental | 600 | | 0.21% |
| Interfund Equipment | - | | 0.00% |
| Interfund Charges | - | | 0.00% |
| Crane and Site Maintenance | 5,244 | | 1.83% |
| Training / Travel / Subscription | - | | 0.00% |
| Recycling Program | 38,258 | | 13.32% |
| Litter Program | 7,409 | | 2.58% |
| Code Compliance Program | - | | 0.00% |
| Nuisance Abatement | - | | 0.00% |
| Landfill Closure Program | 2,132 | | 0.74% |
| Moderate Risk Waste Program | 12,204 | | 4.25% |
| Capital Improvements | 11,577 | | 4.03% |
| | Total Expenses | 287,118 | 100.00% |

Net Operating Income \$ -

| Reserve Balances: | | |
|------------------------|-------------|---------|
| Nuisance Abatement | \$ | 114,876 |
| Crane (2023) | | 135,699 |
| Capital (2010 to 2022) | <u></u> | 748,254 |
| Total Reserve Balance | \$ | 998,829 |
| | | • |

SOLID WASTE UTILITY FUND 401 2023

25% OF YEAR ELAPSED

| | January | February | March | April | May | June | July | August | September | October | November | December | Yearend | YTD TOTALS | BUDGET | % YTD/Budget |
|------------------------------------|------------|-----------|------------|-------|------|------|------|--------|-----------|---------|----------|----------|---------|------------|---------------------------------------|--------------|
| | | | | | | | | | | | | | | | | |
| Revenue: | | | | | | | | | | | | | | | | |
| WRRED and LSWFA Grant | \$ - | \$ | - \$ - | \$ - | \$ - | \$ - | \$ - | \$ - | \$ - | \$ - | \$ - | \$ - | \$ - | \$ - | \$ 172,000 | 0.00% |
| Litter Grant | - | | - | - | - | - | - | - | - | - | - | - | - | - | 12,600 | 0.00% |
| Rent From Disposal District | - | 3,71 | 1,859 | - | - | - | - | - | - | - | - | - | - | 5,577 | 22,308 | 25.00% |
| Reimbursement from Litter Crew | - | | - | - | - | - | - | - | - | - | - | - | - | - | 175,559 | 0.00% |
| Payment From Disposal District | 225,907 | 235,95 | 285,259 | - | - | - | - | - | - | - | - | - | - | 747,123 | 3,335,082 | 22.40% |
| Total Revenue | \$ 225,907 | \$ 239,67 | \$ 287,118 | \$ - | \$ - | \$ - | \$ - | \$ - | \$ - | \$ - | \$ - | \$ - | \$ - | \$ 752,700 | \$ 3,717,549 | 20.25% |
| | | | | | | | | | | | | | | | | |
| Expenses: | | | | | | | | | | | | | | | | |
| Salary and Benefits | \$ 123,397 | \$ 122,14 | \$ 118,291 | ś - | \$ - | \$ - | s - | \$ - | \$ - | \$ - | \$ - | \$ - | \$ - | \$ 363,832 | \$ 1,716,955 | 21.19% |
| Supplies/Small Tools and Equipment | 1,091 | 1,70 | | _ | _ | - | _ | _ | _ | _ | _ | - | _ | 10,483 | 60,500 | 17.33% |
| Fuel Consumed | - | 2,99 | | - | - | - | - | - | - | - | - | - | - | 5,549 | 64,500 | 8.60% |
| Professional Services | 16,277 | 5,95 | 72,721 | - | - | - | - | - | - | - | - | - | - | 94,952 | 299,847 | 31.67% |
| Utilities | 461 | 4,54 | 2,943 | - | - | - | - | - | - | - | - | - | - | 7,945 | 34,500 | 23.03% |
| Miscellaneous | 1,394 | 58 | 5,491 | - | - | - | - | - | - | - | - | - | - | 7,472 | 19,188 | 38.94% |
| Equipment Rental | 600 | 60 | 600 | - | - | - | - | - | - | - | - | - | - | 1,800 | 15,250 | 11.80% |
| Equipment Rental Interfund | - | | - | - | - | - | - | - | - | - | - | - | - | - | 225,408 | 0.00% |
| Interfund Charges | - | | - | - | - | - | - | - | - | - | - | - | - | - | 96,433 | 0.00% |
| Crane and Site Maintenance | 2,457 | 12 | 5,244 | - | - | - | - | - | - | - | - | - | - | 7,826 | 219,000 | 3.57% |
| Training and Travel | - | | - | - | - | - | - | - | - | - | - | - | - | - | 1,499 | 0.00% |
| Recycling Program | 13,813 | 13,53 | | | - | - | - | - | - | - | - | - | - | 65,607 | 183,645 | 35.72% |
| Landfill Closure | 1,689 | 1,75 | 2,132 | - | - | - | - | - | - | - | - | - | - | 5,574 | 104,681 | 5.33% |
| Code Compliance Support | - | | | - | - | - | - | - | - | - | - | - | - | - | 100,000 | 0.00% |
| Nusiance Abatement | - | | | - | - | - | - | - | - | - | - | - | - | - | - | 0.00% |
| Litter Program | 7,395 | 7,39 | | | - | - | - | - | - | - | - | - | - | 22,196 | 234,199 | 9.48% |
| Moderate Risk Waste | 7,332 | 12,72 | | | - | - | - | - | - | - | - | - | - | 32,261 | 256,945 | 12.56% |
| Capital Improvements/Repairs | - | 65,62 | | | - | - | - | - | - | - | - | - | - | 77,200 | · · · · · · · · · · · · · · · · · · · | 220.57% |
| Total Expenses | \$ 175,907 | \$ 239,67 | \$ 287,118 | \$ - | \$ - | \$ - | \$ - | \$ - | \$ - | \$ - | \$ - | \$ - | \$ - | \$ 702,697 | \$ 3,667,550 | 19.16% |
| | | | | | | | | | | | | | | | | |
| Net Operating Gain/(Loss) | \$ 50,000 | \$ | - \$ - | \$ - | \$ - | \$ - | \$ - | \$ - | \$ - | \$ - | \$ - | \$ - | | \$ 50,000 | | |

CRANE RESERVE PAYMENT

This sheet is intended to compare Solid Waste Utility YTD to the Solid Waste Utility Budget. Fund 401 reserve balances can be found on the Solid Waste Utility report.